Opinion

To run an event such as the Summer Festival without so much as a hiccup is what I would call an achievement. There were three noticeable glitches in the 2002 Summer Festival which, fortunately, did little to detract from the splendour of it all.

The first is the one where the organizers came out well in front. For over a year, there has been in force a regulation which imposes a 3 VP fine on any team with a member whose mobile phone rings in the playing room during play. I would like to point out that, in twelve months, I have heard not one protest from players that this is unfair. Not even one letter to the editor. If silence means assent, then the rule was accepted by the rank and file. Unfortunately, some failed to realise, as transpired in the Seniors' Teams, that one day the application of this penalty would cost someone dearly .. and it did.

No doubt we can all sympathise with the team in question because they were adrift of a place in the finals by a smaller amount than the penalty, but full marks to those in charge for listening politely to the appeal for leniency and then sticking to their guns. After all, if it was a good rule for twelve months, it can't suddenly be a bad rule when the outcome really hurts.

The board glitch in the sixth round of the Swiss Pairs was unfortunate. Five of the 8 boards for the match failed to correspond across the entire field. Considering the sheer volume of boards that are predealt for the entire Summer Festival, I think we can all be grateful that these problems are decidedly rare. I have more reason than most to be less than philosophical as these were potentially the most lucrative 5 boards that my partnership had in the entire event! There were a few mutters from the players but most that I talked to agreed that it was bound to happen sooner or later regardless of the care taken to get such things right. Whether the adjustment mechanism to score the remaining three boards was entirely fair begs a question but the directing staff didn't get much time to contemplate alternatives.

The highly seeded team which was erroneously given 0 VPs after receiving a late-start penalty were included in the draw with 17 VPs fewer than they actually had. This was beneficial to them but pretty tough on team 117 who,

thinking they were safe in their 'dungeon', were sought out and destroyed in a one-sided affair. It looked very much like a computer error and we are all sure that it won't happen again. Full marks to the member of team 117 who said that it was a learning experience. That sort of attitude usually heralds a rapid rise from the novice ranks. One argument that I consider reasonable is that teams suffering from late and slow play fines have them deducted at the final wash-up and take the draw that their current VP total suggsests. Actually, I thought that that was the way it was done.

David Lusk

President's Report

The number of Australians aged 65 and over will swell from the present 2.4 million to 4.2 million in 20 years. What a wonderful source of members for Bridge. While we clearly need to have a strategy for ageing members we must not lose sight of the importance of attracting our youth players.

The Summer Festival and the Gold Coast Congress were both wonderfully run by their respective convenors. My deep congratulations to all who worked so hard at both events, and to the members who supported us with their attendance. Both events had workshops for the Australian Bridge Directors Assn., and the Bridge Teachers Assn. These were very well attended and I would urge as many as possible to join us in 2003.

The Open and Womens' Playoffs to be held in Sydney 7-10 March will be over by the time you read this but there is still an opportunity for you to watch excellent bridge in the Seniors Playoff. The Seniors will be at the Sir Stamford Hotel, Double Bay, Sydney (11am Friday 26 April to conclude 5.40 pm Sunday 28 April). The convenor is David Stern.

Keith McDonald ABF President

NOT Quite

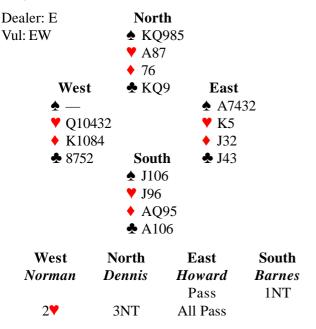
Those Australian bridge players who have not played in overseas bridge tournaments probably don't realise that we have been spoilt for the last two decades, as our major tournaments have generally run like clockwork. I think a main factor has been the consummate professionalism and attention to detail of our top Tournament Director, Richard

Grenside, who was recently elected to the ABF's Committee of Honour. About a year ago, Richard stepped down from the ABF Tournament Unit, but not from directing at the NOT.

Although my understanding is that Richard was available to direct at the Summer Festival of Bridge, the Administration decided to dispense with his services.

I was in Canberra for the Summer Festival of Bridge for 18 days this year. My first half was convening the Youth Championships. The four-session Youth Pairs (24 pairs) was won by Nic Croft and Arian Lasocki, originally from Adelaide.


11-year-old Justin Howard from Melbourne showed his ability on this hand:



Once E/W had pinpointed the heart lead, Dennis astutely judged that 3NT from partner's side was a good matchpoint gamble. Norman led the ♥3, fourth best. Barnes realised that hearts were 5-2, and East most likely had an honour as otherwise West would probably have led the ♥K.

Accordingly, Barnes rose with the ♥A to try to block the suit. However Justin Howard foiled declarer's plan by dumping the ♥K under the ace! Now, with Howard holding the ♠A, 3NT had to fail. As Ed Barnes said later, if he had dreamed that an 11-year-old was capable of such a play, there was little point in trying the ace from dummy.

The Youth Teams (11 teams) was won by Nic Croft - Arian Lasocki, Tony Nunn - David Wiltshire, mainly from Adelaide. Second were Joshua Wyner - Ken Dalley teamed with New Zealand's top youth pair, Christiaan Prent - Mike Dollan, whose manners and ethics received glowing praise in "NOT News" later in the Summer Festival.



Had it been pairs, Danielle probably would have passed Kieran's "who knows what this means" double, but at teams that may be too risky. Ken led ♣9 to the king and ace. The ♥J went to the ace, then ♣J covered by the queen, ruffed. The ♠8 to the ace was followed by the ♣10 for a spade discard, then the ♠2 was ruffed. A diamond to the ace and another spade ruff meant seven tricks for the defence, E/W plus 300 being a tidy score.

Index			
Articles Of Interest & Information ABF Calendar ABF Website ABTA Update Contact Details Copy Deadline Country Congress Calendar McCutcheon Trophy - 2001 Final Standings	13 9 15 14 17 10 22	Major Tournament Reports & Results Age and Beauty NOT Quite Tournament Results Regular Features Bidding into the 21st Century Book Reviews Coaching Cathy at Contract	6 1 16 20 18 12
McCutcheon Trophy - As At 22 February 2002 Youth News	23 9	Letters to the Editors Opinion President's Report The Director's Chair	14 1 1 10

The National Youth Team Selection Event involved a three day Butler, with the top pair going into the Australian Team for Bangkok's PABF Championships. The 2nd place-getters in the Butler added a pair of their choice from the 3rd, 4th and 5th place-getters in the Butler, for a 64 board teams match against the remaining two of 3rd, 4th and 5th, to determine the other two pairs. This method was first suggested by Paul Marston in AB magazine and proved to be popular.

Michael Wilkinson (NSW) - Mark Abraham (ACT) won the event. Leigh Gold (Vic) - Kenneth Wan (NSW) came 2nd and added the 3rd placed pair Nic Croft (SA) - Arian Lasocki (Vic) to defeat 4th/5th in the 64 board match, after a spirited challenge by teenagers Marc Deaton - Justin Williams and 16-year-old Ken Dalley partnered by the more experienced Joshua Wyner. It is hoped that the new look Australian Youth Team can overcome having three Interstate partnerships to defend the PABF title successfully in June.

A new event - a three-day Under 16 Youth Bridge Camp - was quite successful, attracting 28 youngsters who had a great time learning and playing bridge, with a Treasure Hunt and sports included too. Any bridge players, whose children may be interested in bridge while the 2003 National Women's Teams is played, should keep this event in mind for 2003.

Junior (Under 16) Championships (5 tables) were held too, with Justin Howard (Vic) partnering Jeremy Ascione of Canberra to win the Pairs, this pair teaming with John Whyte (Tonga) and Robert Meakins (Nowra, NSW) to win the Teams. One player was asked if she wanted to play in the Under 16 Pairs with young Matt. "No," she replied, "Matt has only been playing bridge for one day, and I've been playing for two days, so I'm much too experienced to partner him."

On to the Summer Festival: there's lots to like about the event but I have decided to make myself unpopular by pointing out some imperfections.

I think the 3 VP fines for mobile phones ringing are an excellent idea, especially in major events where SMS messages are a security danger. Although the Women's Final was won easily by the Bourke team, their winning margin was reduced by 9 IMPs when one player's mobile rang. The Seniors Teams was also affected as one team would probably have made the Final had they not suffered a 3 VP mobile phone fine. The message is - turn them off.


The National Swiss Pairs had a bad moment when one match was reduced from 8 to 3 boards due to 5 boards not matching the hand records. I thought that the tournament officials seemed to handle the problem about as efficiently as possible.

At the start of the SWPT, there was some talk that, although the two fields were about equal in strength, it would be much harder to make the top eight at Rydges because the teams seeded in the vital positions 9 to 11 at Rydges were much more likely to qualify than teams 9 to 11 at the Hyatt. So it proved, with teams 9, 10 and 11 being amongst the "surprise" qualifiers at Rydges, while almost all the top seeds qualified at the Hyatt.

My team (Michael Courtney, Jill Courtney, Tania Lloyd, Ken Dalley and Peter Gill), aware that gun seeder Richard Grenside would not be there, was happy that we chose to play at the Hyatt, where we qualified =5th.

Alas, Ken pulled out of our team to return to Sydney with his mother on the Friday. After Ken's good performances in the Youth events, perhaps we had sat him out too much (he had played either 7 or 8 of the first 12 matches).

At the start of the Round of 16 match between **Coles** and **Cummings**, the players asked the Chief Tournament Director (CTD), and (I am told) one of his assistants too, to check whether both pairs from the same team were sitting N/S. Despite this request, the set had to be replayed as one team had played N/S at both tables, and the start of the Quarter Finals was therefore delayed by an hour.



with

John Roberts

29 April - 5 May

Noosa Bridge Holiday at Sheraton Noosa Resort

24 - 28 June

Port Stephens Bridge Holiday at Peppers Anchorage

29 July - 6 August

Reef Endeavour and Port Douglas Bridge Holiday

7 - 23 September

Tour to France - Provence, Paris and Burgundy

18 - 22 November

Southern Highlands Bridge Holiday at Peppers Manor House

Bridge Away

31 Norma Road, Palm Beach NSW 2108 Phone: (02) 9974 2398 Fax: (02) 9974 2396 Email: bridgeaway@dingoblue.net.au In the Round of 16, Ziggy's team scored more IMPs than the Thompson team. An appeal overturned the result, quite properly too, but what is poor is that the appeal's result was not determined until almost one hour into the playing time of the Quarter Finals. A similar session-delaying appeal beset the Grand Nationals in November.

Such inefficiency should not happen if the respective CTDs follow normal procedure. All appeals are, by bridge law, received via the CTD. When knockout matches follow each other at short intervals, the CTD and the Appeals Organiser should immediately set a time for the appeal. Say the appeal is received at 12:45pm. Each captain should be advised immediately that the appeal will be held at (say) 1:10pm sharp, and will be completed by about 1:50pm as the next session is scheduled to begin at 2:00pm. This way, the players would not have to hang around until 3pm for the 2:00pm session to start, as happened on the Saturday of the NOT. It is simply a matter of efficiency.

Since my teammate Tania, a NZ schoolteacher, commenced school term on the Monday, she was booked to fly to New Zealand on the Sunday morning. As we had lost our much-needed fifth team member, we asked if we could augment a sixth player from the Sunday onwards, should we qualify so far. On the Friday, two officials indicated that that looked OK, and by Friday evening I had arranged our extra team member. The following day, the ABF Tournament Committee denied our request. Because there is a rule that in order to be allowed to play in subsequent matches, each team member must play at least 1/4 of the boards in each Finals match including the Round of 16, the delayed advice meant that we could no longer try to recall Ken Dalley from Sydney.

We managed to alter Tania's flight to one on the Monday at 3:30pm, there being no other flights available to NZ in the next three days at this late stage. We had a look at the Substitution Rules; the relevant ones read:


- "1. a substitute, approved in advance by the CTD or his nominee, may be permitted for cause, not convenience."
- "5. Notwithstanding clauses #1-4, ABF Tournament Regulation #4.1 authorises emergency substitutions, and in the last resort, the CTD may approve a substitution to continue any event."

The ABFTC ruled that our situation was convenience, not cause. We retained hope that Clause 5 above might be used if we reached the Final.

Here's a play problem from our Quarter Final:

You hold: ♠— ♥KJ53 ♦Q10842 ♣K862. Both vul, partner deals and opens 3♠, RHO bids 3NT, all pass. You lead a low diamond and dummy has: ♠763 ♥Q10974 ♦K63 ♣ J10. The diamond goes to the three, jack and ace, and declarer leads ♥8. Plan the defence.

A hand from our Semi Final:



Readers of the Sydney Morning Herald bridge column in recent years will know that opening balanced 11 counts is no longer worthy of mention - the top players do it all the time. Michael believes that even a 3334 shape should raise to 2♠, mainly so that partner with doubleton honours (e.g. ▼Ax or ◆A10) can right-side any 3NT contract. It also simplifies the auction to 4♠ when 5-3 fits exist. After the raise to 2♠, we play 2NT as forcing. In fact, virtually all our 2NT bids are forcing, as is the case with many pairs nowadays.

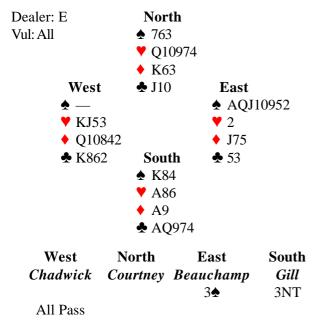
West led the ♥Q. I played the king in case East failed to switch to diamonds, in which case a loser-on-loser play in hearts would allow me to dispose of my two diamond losers. Also, had I ducked the ♥Q, the obvious diamond shift from West would have defeated 4♠. Bruce Neill won the ♥A and switched to the ♦K, which I ducked, wrongly playing the ◆8 as John Roberts played the ◆7 (reverse attitude, discouraging). Bruce switched back to hearts (clubs are better), I ruffed and led a trump to John's ace. Another diamond went to my ace. Perforce I ran all my trumps and East was squeezed, dummy having AKx in clubs and my ◆6 being a threat. Plus 420.

John Roberts later observed that playing the ◆7 had been costly, once I had let go of the ◆8. A bad hand for reverse signals, perhaps? Youth players who hang on to the ◆7 (the "Beer Card") at all costs would have triumphed. At the other table, Jill and Tania defeated 4♠, so we gained 10 IMPs.

A couple of times during the NOT, one of the high stakes London rubber bridge players (there were three in the Final - Michael, Lionel and Gunnar) observed that the card play standard in Australia seems to have slipped a little. This observation was constantly reinforced in practice e.g. by the above hands. None of the three of us noticed that the

above squeeze was coming and thus all three of us erred. I don't think it's laziness, but that we're not used to constant practice of top-notch card play, so we don't assume best play by our opponents and consequently we don't analyse adequately. Well, that's my theory anyway, and it may be part of the reason why our national Open teams don't perform well overseas year after year.

Returning to the hand from the Quarter Final:



West's low diamond lead went to the jack and ace. Declarer gave the hand considerable thought, then led the ♥8 which West ducked. The duck may be necessary if partner has a bare ♥A, but otherwise looks wrong, as you want to use your two entries to set up then take your diamond winners. Declarer, aware from the bidding and lead that West probably had a 0-4-5-4 shape, rose with the ♥Q and reverted to clubs, West ducking the jack (good technique) then taking the ten. Now the ♦Q held, and the last chance for the defence was to exit a club, endplaying declarer. However a third diamond allowed declarer to lead a spade up, making three for plus 600. At the other table, 2NT made nine tricks, so we gained 10 IMPs.

I just had a look through my NOT scorebook. We played in 2NT precisely once in the whole event. Our opponents played in 2NT only three times. 2NT is not a popular contract at IMPs scoring nowadays; the scoring method certainly favours being in 3NT.

West's failure to conclude that declarer's tank at trick one implied that he was a trick short, and that he was trying to sneak a heart trick through, is another sign that the cardplay of Australia's top players is not up to the highest international standards.

After we had won our Semi Final, we found out that all our requests for a substitute had been denied. We now had to hope that the Final could be completed by about 3pm on the following day.

Although both Semi Finals were conceded on the Sunday afternoon with 16 boards to go (we were 106 IMPs ahead, and in the clash of the two top seeds, **Braithwaite** was 60 IMPs ahead of **Otvosi**), the Final did not begin until 9:30am on the Monday. I believed that the Final was a foregone conclusion - when our team was reduced to three players at 2:35pm, surely we would be disqualified and lose. However, we had several substitute players present at 2:35pm, just in case things changed.

A kibitzer's description of this year's NOT Final - the Final of the Southern Hemisphere's greatest bridge competition - was that "it was not what it should be". Rounds of drinks were ordered, there was lots of chat at the tables, and at times the bridge resembled speedball for the 44 boards of the scheduled 64 that were completed by 2:35pm.

Our opponents definitely made fewer errors and fully deserved their victory. This was somewhat fortuitous for the ABF. Had our team been ahead when play ceased at 2:35pm in the middle of the third quarter, it would have been embarrassing and my last hope was that, in that case, our opponents would have tried to persuade the ABF to allow us to have a substitute. It is just as well that the Braithwaite team outplayed us. Worthy NOT winners for 2002 by a margin of 152 to 89 IMPS are Andy Braithwaite and Alan Turner playing the dreaded T-Rex system, British expats Lionel Wright and Gunnar Hallberg and NZ internationals (who won the double at the 2002 Gold Coast Teams) Mike Cornell - Richard Jedrychowsky.

Peter Gill

2002 VICTOR CHAMPION WINTER FESTIVAL

Thursday June 6 - Monday June 10, 2002

including a

2 DAY SENIORS TEAMS

GOLD & PLAYOFF POINTS

Thursday TBA & 7.30 pm to Friday 10 am & 1.30 pm

VICTOR CHAMPION CUP

GOLD POINT SWISS TEAMS

Saturday Morning To Monday Afternoon

Also incorporating the

ZIGGY CALCUTTA PAIRS

At the CARLTON CREST HOTEL

For further information, contact: Jenny Thompson (03) 9885 0160

Age and Beauty


THE 2002 NATIONAL WOMEN'S TEAMS (NWT) AND NATIONAL SENIORS TEAMS (NST)

The Summer Festival of Bridge, Australia's premier tournament starts with the Juniors, then the battle is joined in the Women's, Seniors and Restricted Teams. Both the Seniors and the Women's start with a qualifying round of nine 20-board matches with 6 teams going into Stage 2.

For 72 of the 74 teams in the NWT and all 78 in the NST, the qualifying ended after the usual nine rounds. However, in the NWT, **Robb** and **Thomson** were tied for sixth at this point, so they had to face a 4-board play-off to determine which of them would go through to the next stage. In the end, **Robb** won by 8 IMPs. (See Tournament Results on page 16 for the further details.)

The full qualifying score carries through to Stage 2, which is a strenuous exercise as it consists of five closely spaced 14-board matches with the top two teams going through to the Final. Six-man teams generally come to the fore in this stage as demonstrated by **Travis** in the Women's and **Moss** in the Seniors who came from 4th and 6th respectively to finish second. Unfortunately, a 3 VP mobile phone call cost the Moss team a place in the final. So the finalist were **Bourke** and **Travis** in the Women's, with a 10 IMP carryfoward to **Travis**, and **Haughie** and **Westwood** in the Seniors, with **Haughie** receiving a 4 IMP carry-forward.

There was a 10 IMP swing in each final on Board 9:



The key to this hand is whether or not E-W can find their spade fit.

NWT:

West	North	East	South
Clark	Hay	Biltoff	Bourke
	1♣	Pass	3♣
X	Pass	3♦	All Pass

This contract produced 10 tricks for +130 to **Travis**. In the other room, the auction took a different turn.

West	North	East	South
Beale	Cormack	Smart	Alabaster
	1♣	1♦	2♣
2♠	3♣	3♠	Pass
4♠	All Pass		

The early diamond overcall by East, meant that West had no trouble introducing the spade suit. 4♠ also produced 10 tricks and +620 and 10 IMPs to **Bourke**.

NST:

West	North	East	South
Westwood	Haughie	Januszke	Borin
	1♣	Pass	3♣
3♠	Pass	4♠	All Pass

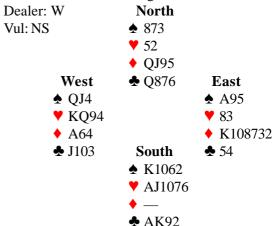
The auction was straightforward and practical. Declarer made ten tricks, +620 to **Westwood**.

West	North	East	South
Klinger	Kalmin	Nagy	Bettman
_	1NT	Pass	$2\spadesuit^1$
X	3♣	3♦	Pass
4 •	All Pass		

1. Transfer to clubs

This also resulted in 10 tricks, +130, but also 10 IMPs to **Westwood**.

Board 12 also saw a swing in each final.



NWT:

West	North	East	South
Clark	Hay	Biltoff	Bourke
1NT	Pass	$2NT^1$	Pass
3♦	Pass	Pass	X
All Pass			

1. Transfer to diamonds

North did well in the auction by converting partner's reopening double to penalties. The defence collected the obvious 5 tricks for +100 to **Bourke**.

West	North	East	South
Beale	Cormack	Smart	Alabaster
1NT	Pass	2♣	Pass
2♦	Pass	Pass	X
Pass	3♣	3♦	3♥
Pass	3NT	All Pass	

This contract was doomed from the start, being a diamond to the ace and a diamond return to the queen, ducked by East. Now, when West regained the lead, she could play another diamond through. when the dust settled it was +400 to **Bourke** and another 11 IMPs.

NST:

West	North	East	South
Westwood	Haughie	Januszke	Borin
1NT	Pass	Pass	2♣
Pass	2♦	Pass	3♥
All Pass			

The ♣J was led and declarer lost two spades and three hearts. +100 to **Westwood**. At the other table:

West	North	East	South
Klinger	Kalmin	Nagy	Bettman
1♣	Pass	1	X
1NT	Pass	$2\clubsuit^1$	2 💙
Pass	Pass	3♦	Pass
$3NT^2$	All Pass		

- 1. Puppet, asking opener to bid 2♦
- 2. A rosy view of life

A remarkable sequence of plays allowed this contract home. North led the $\P5$, $\P10$ from South, won by the king. Next came the \PA , followed by a low diamond, jack, ducked. South pitched the $\P2$ and the $\P10$. North played a second heart, taken by the ace, and South shifted to a low spade. +400 and +7 IMPs. Better to be lucky than clever.

If bridge is a game of errors, Board 50 contained plenty of bridge:

C		
Dealer: E	North	
Vul: NS	♠ J	
	♥ AQ	
	♦ Q97654	
West	♣ J652	East
♦ AK1085		◆ 97632
♥ J1062		975
♦ K82		♦ J10
♣ 9	South	4 1073
	♠ Q4	
	♥ K843	
	♦ A3	
	♣ AKQ84	

NWT:

West	North	East	South
Cormack	Hay	Alabaster	Bourke
		Pass	1♣
1♠	2♦	3♠	X
Pass	5♣	All Pass	

This made comfortably for +600 to **Bourke**.

West	North	East	South
Beale	Havas	Smart	Travis
		Pass	1♣
1♠	2♦	Pass	2♥
Pass	3♣	All Pass	

Since 2♦ was a Negative Free Bid, Havas's 3♣ bid is a distinct underbid opposite partner's reverse. The same 11 tricks in 3♣ netted just +150 for 10 IMPs to **Bourke**.

NST:

West	North	East	South
Bettman	Nagy	Kalmin	Klinger
		Pass	1♣
1♠	2♦	2♠	3♥
Pass	4♣	Pass	4♦
Pass	5♦	All Pass	

North-South had a mix-up where South thought 4♦ was a cue-bid and North thought it showed belated support. The perils of a new partnership. The ♠6 was led and North ruffed the next spade. On a diamond East played the jack and, knowing all about restricted choice, Nagy naturally played a diamond to the 9 next. One off.

At the other table:

West	North	East	South
Haughie	Westwood	Borin	Januszke
		Pass	$1 \clubsuit^1$
$1 \checkmark 2$	2♦	Pass	2NT
Pass	3NT	All Pass	

- 1. Strong 1♣
- 2. Weak, both majors

It appears that East forgot the meaning of the 1♥ overcall, else a 3♠ bid would be automatic.

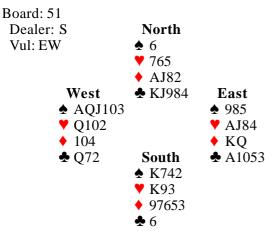
With no guidance, Haughie naturally enough led the fourth-highest spade and that was ten tricks, +630, and 12 IMPs to **Westwood**.



Duplimate* is not just a best selling dealing machine, it is a whole range of top class products: Boards, cards, computer software, etc. Duplimate is in fact the duplicators' best mate. No wonder it is so popular!

Duplimate Australia

For details please contact John McIlrath Phone: (02)99223644 Fax: (02)94122383 Email: johnmcilrath@ozemail.com.au or surf to www.duplimate.com The next board was flat in the NWT at 4 - 620, both Wests opening 1 - 100. Jillian Hay overcalled 2 - 100 as North but otherwise N-S were silent.



NST:

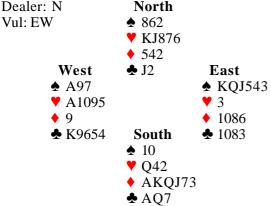
West	North	East	South
Haughie	Westwood	Borin	Januszke
			Pass
Pass	Pass	1NT	Pass
2♣	Pass	2♥	Pass
3♠	Pass	4♠	All Pass

The ♣8 lead was ducked to the queen and declarer played a diamond. North won and continued with the ♣K, ace, ruffed. South exited with a trump, ducked to dummy and declarer had no trouble drawing trumps, taking the heart finesse and ditching the club loser on dummy's fourth heart. But things were different at the other table:

West	North	East	South
Bettman	Nagy	Kalmin	Klinger
			Pass
1♠	X	XX	3♦
3♠	5♦	5♠	All Pass

Nagy's aggressive take-out double allowed N-S to push E-W to the 5-level. The ◆A was led and followed by another diamond. Declarer could not avoid losing a heart and a club as well. +100 and +12 IMPs to **Haughie**.

Jan Alabaster produced a good card on Board 57:



NWT:

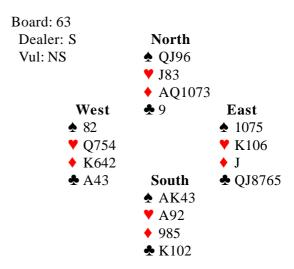
Both tables played in 5♦ after East showed a weak two in spades. On the opening ♠A lead, Albaster played the king! Cormack was able to read that she should switch and played ace and another heart which partner ruffed for one off. +50 to **Travis**.

At the other table, when Smart didn't find the same play at Trick 1, Beale continued with a second spade, resulting in -400 and 10 IMPs to **Travis**.

NST:

In the Open Roon, Januszke (South) opened a strong club and there proceeded a long, competitive auction that ended when E-W took the save in 5♠XE. The ♠K was led, followed by the ♥Q, ace. Declarer played a spade to the king and led a low club. South won ace and continued with another heart, ruffed. The ♠K was cashed and declarer lost one diamond and two clubs. -200.

At the other table, N-S stopped in 4♦. The ♠A was led, East playing the five. West switched to ♥A and another heart ruffed. Ten tricks, +130 but 2 IMPs to Westwood.



NWT:

Against 4♠S, Cormack found the devastating lead of the ♥5 (3rds & 5ths)!! After the heart lead, declarer is effectively forced into the double diamond finesse (25%), far better than playing for a stiff jack or king with East (c.3%). +100 to **Travis**. Without the heart lead, declarer can afford to finesse the ♠Q first or take two diamond finesses after drawing trumps. Either line works. Travis elected to try a diamond to the queen for +650 and 13 IMPs.

NST:

When he found that South's hand was flat, Nagy elected to play in 3NT despite the known spade fit. The ♣7 lead was ducked in dummy and West also ducked. Nagy cashed three spades ending in dummy and continued with a diamond to the queen. This proved eminently successful for 11 tricks, +660.

At the other table, N-S played in 4♠. The ♠A was led, followed by a switch to the ♦2. Januszke inserted the queen and was soon writing +680 in his scorebook for a 1 IMP gain.

The end results were **Bourke** 145 defeated **Travis** 112 and **Haughie** 169 defeated **Westwood** 106.

Sue Lusk and Ron Klinger

ABF Website

Each month David Beauchamp's selection for the best inquiry he received during the month is posted on the site, www.abf.com.au. The winner receives a voucher for \$20, funded by the ABF, toward any purchase made at the Bridge Shop. The best January submission came from **Josh Sher**.

Hand: ♠Ax ♥AKJ ♦A109xx ♣Qxx

Bidding: Dealer: W, Vul: Nil

West North East South
Pass 1 → Pass 1 ♥
4 ♠ ?

Comments:

Fairly standard two over one forcing to game style. RHO is obviously playing a game with us, which he is winning...:)

And David's Response:

Hi Josh,

I reckon double looks right. Double will tell partner that you have a strong hand. Partner can make a decision whether to defend or to bid at the five level. Your opponent may be playing games but both you and your partner have managed to get in an informative bid which may not have happened at other tables. Looks as though right hand opponent has a two suited hand and did not want to preempt his partner.

All the best, *David Beauchamp*

Youth News

GOLD COAST YOUTH INDIVIDUAL

Only two tables attended. Everyone played 3 boards with everyone else with IMPs scoring.

1st Fiona Brown 2nd Peter Wilsmore

All those who attended enjoyed the session. The winner received free entry to the Walk-In Pairs. Those who made beer cards received free drinks vouchers.

Michael Wilkinson

FUNDING SUPPORT

The ABF Management Committee has supported the continuation of the policy to provide funding assistance to Youth players who attend Country Congresses. The policy states that the ABF will match funding on a dollar for dollar basis with State Associations for youth players to attend and play in Country Congresses. The youth players must be under 25 as of the beginning of January in the year they play in the Congress(es) and the ABF will pay 50% of the money provided by the State Association up to a maximum of \$1500 per State, per year. All State Associations are eligible and

requests for funding will be provided following a formal request at the conclusion of the Congress.

The aim of the policy is to encourage participation by our younger players in the Country Congress scene. The Management Committee asks that when funded youth players attend Country Congresses, they are acknowledged by the organisers, as should be the funding provided by both the State and National bodies.

Dennis Yovich

2001 Youth Awards

Paul Brayshaw, Western Australia, made a clean sweep of the 2001 Youth Awards.

He won both the Helman-Klinger Awards for 2001. The main award is for outstanding ability, achievement, sportsmanship, attitude, contribution and commitment and the secondary award is given to the under-26 player who wins most masterpoints in the calendar year.

Paul, together with cousin Simon Brayshaw, also took out the Hills-Hurley trophy for the best youth partnership.

The Helman-Klinger awards are donated by Rabbi Leonard Helman to honour the contributions made by Ron Klinger to youth bridge.

The Hills-Hurley trophy was donated by Richard Hills and Steve Hurley whose outstanding bidding system and partnership led them to five national youth titles in the 1980s.

AUTUMN NATIONAL OPEN TEAMS

The 2002 ANOT is all new!!!

New Venue: Adelaide International Hotel,

North Adelaide

New Format: More matches, more chances

to earn Gold Points

Red Point Pairs on Monday 20

May with cash prizes

New Management:

Run by the SABF with Convenor - Dianne Marler

New Directing Team:

Martin Willcox, Chief Tournament Director Wendy Hooper, Assistant Director Jane Rasmussen, Scorer

New Partnership/Teammates Facility:Contact the Convenor for details

DATES: Friday 17 - Monday 20 May 2002

COST: \$360.00 per team

Enquiries to: Dianne Marler, Convenor

Tel: 08 8224 7282 (W) 0414 689 620 (Mob) Email: Dianne.Marler@Santos.com.au

The Director's Chair

IRREGULARITIES DURING THE AUCTION

PART 3: INADMISSIBLE CALLS

Whilst most calls have a place within the structure of the game, there are instances when a call has no meaning and therefore cannot be either accepted or considered. Law 19 referred to 'Correct Procedure during the Auction', 'Doubles and Redoubles' Law 36 looks at what happens if correct procedure is broken and a player either doubles his partner's bid, redoubles his partner's double or makes an opening double. In the good old days of 'Forcing Pass' whereby a pass showed opening values, some lobbied hard for the right to make a take-out double (over pass). Fortunately, this request fell on deaf ears. The Law rightfully considers an inadmissible double as a change of call that cannot be repeated, so the penalty mirrors the restrictions stated in that law, namely a legal call must be substituted with the offender's partner barred for the rest of the auction.

Should the auction have continued past the seemingly normal point of no return, the director would cancel all subsequent bidding, returning the call to the original offender with the auction proceeding as though nothing had happened.

I was faced with the following problem some years ago. The bidding proceeded:

West	North	East	South
1NT	X	Pass	XX
Pass	Pass	Pass	

The hand was played, making 7 tricks. I was then called to assist in working out the score! On reviewing the bidding, the error became apparent with four sheepish players wondering what came next. I went away, considered the law options which were of very little help, and decided under Law 12: 'Director's Discretionary Powers', awarding 40% to each side. I based this decision as, according to law, the bidding went 1NT: X: Pass ... end of story. As the XX was cancelled along with the remaining passes, there was never a completed bridge auction.

The second instance when Law considers a Double or Redouble as inadmissible is when law requires that a player pass by reason of a previous ruling. Should that player double or redouble then the penalty requires retraction with both members of the partnership required to pass for the rest of the auction. If, however, a member of the non-offending side makes a call before the director rules, status quo stands with no penalty. Finally, a call higher than seven and all calls after the final pass are inadmissible. Such actions normally occur in jest and are mainly treated as such. Law does give a ruling in both circumstances and players might one day find themselves in receipt of quite severe penalties for their moment of

fun. The penalties include reference to Law 26 'Call withdrawn, Lead Penalties', Law 23 'Damaging Enforced Pass'.

Richard Grenside

Country Congress Calendar

Dates	Where/Event	Contact
Februe	ary	
April	•	
6-7	Tamworth	Sharon Bowman
	Swiss Teams	(02) 6761 3654
14	Tweed Heads	Margo McGuiness
	Twin Towns Swiss Teams	PO Box 161
	Restricted Congress	Banoora Point 2486
		(07) 5524 5092
20-21	Griffith	Margaret Perosin
	Wine Country Congress	PO Box 512
	Swiss Pairs	Griffith 2680
	Swiss Teams	(02) 6962 2468
May		
3-5	Bathurst	Carol Connelly
	Pairs & Teams	PO Box 634
		Bathurst 2795
		(02) 6331 8232
11	Surfers Paradise	Faye Dickson
	Swiss Teams	Surfers Paradise BC
		PO Box 6628
		Coast Mail Centre 9726
16-19	East Jindabyne	George Jesner
	City Labor Bridge Club	134 Dexter Street
	Jesner Bridge Holiday	Cook 2614
	gjesner@pcug.org.au	(02) 6251 3664
19	Maitland	Rosemary Pout
24.26	Teams Congress	(02) 4966 5376
24-26	Mudgee	Val Heferen
	Walk-in Pairs	PO Box 536
	Open Pairs	Mudgee 2850
25.26	Open teams	(02) 6372 3383
25-26	Coffs Harbour	Beth Chambers
	Swiss Teams	PO Box 6545 Park Beach Plaza
		Coffs Harbour 2450
		(02) 6652 3951
26	ACT	c/- Val Mitchell
20	Southern Tableland	Canberra BC
	Teams	PO Box 9006
	reams	Deakin 2600
		(02) 6282 2382
31-	Darwin	Ken Brown
	Crocodile Congress	(08) 8948 2807
Juine J	e-mail: 7bulbul@dingoblu	
June	o man, yourour c umgoore	· · · · · · · · · · · · · · · · · · ·
22-23	Tweed Heads	Joy Rennie
	Wintersun Congress	Tweed Heads BC
	Swiss Pairs	PO Box 106
	Swiss Teams	Tweed Heads 2485
		(07) 5536 1570 (Club)
		(02) 6676 1702 (H)

(02) 6676 1792 (H)

	Sunshine Coast Honeysuckle Pairs Maroochydore	Anne McLeod PO Box 5152 Business Centre 4558	John Hardy	
22-23	Tamworth Swiss Pairs	(07) 5492 7539 Sharon Bowman (02) 6761 3654	John Hardy Bridge Books and So Prices include postage.	
July 14	Tweed Heads Twin Towns Swiss Team Open Congress	Banoora Point 2486	Books	
20-21	Noosa Heads	(07) 5524 5092 Di Stagg	Marty Sez Marty Bergen	\$35.20
20-21	Congress	PO Box 440 Noosa Heads 4567	You Need Never Lose at Bridge Victor Mollo (Reprinted)	\$30.80
Augus			Secrets of Expert Play	\$29.70
10-11	Surfers Paradise Teams Weekend	Faye Dickson Surfers Paradise BC PO Box 6628	David Bird & Tony Forrester Win the Bermuda Bowl With Me Meckstroth & Smith	\$29.70
G ,		Gold Coast Mail Ctr QLD 9726	Count Coded Leads	\$19.80
Septen	<i>nber</i> Sunshine Coast	Anna Malaad	Lutz & Fink	
1	1-Day Swiss Teams Maroochydore Business	Anne McLeod PO Box 5152 Centre 4558 (07) 5492 7539	Bridge Technique Series Bird & Smith Reading the Cards Planning in Defense	\$13.75 \$13.75
13-15	ACT	c/- Val Mitchell	Tricks with Finesses	\$13.75
	Spring Congress	Canberra BC	The Hidden Side of Bridge Reese & Bird	\$23.10
		PO Box 9006 Deakin 2600 (02) 6282 2382	Partnership Bidding <i>Paul</i> (Record your partnership agreements)	\$13.75
22	Surfers Paradise	Faye Dickson	Software	
	Birthday Teams	Surfers Paradise BC PO Box 6628 Gold Coast Mail Ctr	Bridge Baron 12 Upgrade form Version 9, 10 or 11	\$118.80 \$59.95
20	Noosa Heads	QLD 9726 Di Stagg	Kit Woolsey's Cavendish 2000 Series \$6 (Day 1; Day 2/3)	3.80 each
29	Noosa Heads		(Day 1, Day 2/3)	
	Teams	PO Box 440 Noosa Heads 4567	Larry Cohen's Life Master Pairs Series \$6 (Day 1; Day 2; Day 3)	53.80 each
Octob	Teams	PO Box 440	(Day 1; Day 2; Day 3)	
	Teams	PO Box 440 Noosa Heads 4567 Beth Chambers PO Box 6545	(Day 1; Day 2; Day 3)	59.30 each
Octob	Teams er Coffs Harbour	PO Box 440 Noosa Heads 4567 Beth Chambers	(Day 1; Day 2; Day 3) Mike Lawrence's Improver Series \$6 Counting; Declarer Play 1 and 2; Defence	59.30 each
Octob	Teams er Coffs Harbour Open Pairs	PO Box 440 Noosa Heads 4567 Beth Chambers PO Box 6545 Park Beach Plaza Coffs Harbour 2450	(Day 1; Day 2; Day 3) Mike Lawrence's Improver Series \$6 Counting; Declarer Play 1 and 2; Defence (These are now also available for MAC Two Over One Game Forcing NEW! Mike Lawrence's latest.	59.30 each) \$69.30
Octob 6 20	Teams er Coffs Harbour Open Pairs	PO Box 440 Noosa Heads 4567 Beth Chambers PO Box 6545 Park Beach Plaza Coffs Harbour 2450 (02) 6652 3951 Faye Dickson Surfers Paradise BC PO Box 6628	(Day 1; Day 2; Day 3) Mike Lawrence's Improver Series \$6 Counting; Declarer Play 1 and 2; Defence (These are now also available for MAC Two Over One Game Forcing NEW! Mike Lawrence's latest. Dealmaster Pro Show making contracts on hand records! If you'd like to receive a printed catalogue or	\$69.30 each \$69.30 \$149.60 !!
Octobe 20 Noven 3	Teams er Coffs Harbour Open Pairs nber Surfers Paradise Novice Teams	PO Box 440 Noosa Heads 4567 Beth Chambers PO Box 6545 Park Beach Plaza Coffs Harbour 2450 (02) 6652 3951 Faye Dickson Surfers Paradise BC PO Box 6628 Gold Coast Mail Ctr QLD 9726	(Day 1; Day 2; Day 3) Mike Lawrence's Improver Series \$6 Counting; Declarer Play 1 and 2; Defence (These are now also available for MAC Two Over One Game Forcing NEW! Mike Lawrence's latest. Dealmaster Pro Show making contracts on hand records! If you'd like to receive a printed catalogue or on the mailing list for our free newsletter, please	\$69.30 each \$69.30 \$149.60 !!
Octobe 20	Teams er Coffs Harbour Open Pairs nber Surfers Paradise	PO Box 440 Noosa Heads 4567 Beth Chambers PO Box 6545 Park Beach Plaza Coffs Harbour 2450 (02) 6652 3951 Faye Dickson Surfers Paradise BC PO Box 6628 Gold Coast Mail Ctr QLD 9726 Joy Rennie Tweed Heads BC PO Box 106 Tweed Heads 2485	(Day 1; Day 2; Day 3) Mike Lawrence's Improver Series Counting; Declarer Play 1 and 2; Defence (These are now also available for MAC Two Over One Game Forcing NEW! Mike Lawrence's latest. Dealmaster Pro Show making contracts on hand records! If you'd like to receive a printed catalogue or on the mailing list for our free newsletter, plea J.W. & S. Hardy (ABN 63 813 139 759) 63 Tristan St., Carindale QLD 4152	\$69.30 each \$69.30 \$149.60 !! be placed ase ask.
Octobe 20 Novem 3	Teams er Coffs Harbour Open Pairs mber Surfers Paradise Novice Teams Tweed Heads	PO Box 440 Noosa Heads 4567 Beth Chambers PO Box 6545 Park Beach Plaza Coffs Harbour 2450 (02) 6652 3951 Faye Dickson Surfers Paradise BC PO Box 6628 Gold Coast Mail Ctr QLD 9726 Joy Rennie Tweed Heads BC PO Box 106	(Day 1; Day 2; Day 3) Mike Lawrence's Improver Series Counting; Declarer Play 1 and 2; Defence (These are now also available for MAC Two Over One Game Forcing NEW! Mike Lawrence's latest. Dealmaster Pro Show making contracts on hand records! If you'd like to receive a printed catalogue or on the mailing list for our free newsletter, plea J.W. & S. Hardy (ABN 63 813 139 759) 63 Tristan St.,	\$69.30 each \$69.30 \$149.60 !! be placed ase ask.

Coaching Cathy at Contract

BARON BARREN

Hi there!

Glenda and I are still using a strong 2NT opening and someone suggested that Baron was a useful convention to try. We use 3♣ as simple Stayman as well as transfers etc. I understand how Baron works – see if I've got this bit right:

Over 2NT responder bids 3 to ask about 4 card suits and the opener bids them 'up the line'. So, if the auction goes:

2NT : 3♣ 3♦ : 3♥

Responder knows that the opener has a 4-4 in hearts and diamonds and opener knows that responder has a good hand and 4 hearts.

What I really want to know is whether you think that Baron is a good convention. Should we use it or just stick with Stayman?

Someone else said that you can use Baron over a 1NT opening, using a 2♠ response. At the moment, we use 2♠ as a transfer to clubs. So how does Baron work here and would you recommend that we learn it?

Take your time – by Friday would be fine....

Yours, Cathy.

Dear Cathy,

To Baron or not to Baron..? It's a fair question to ask, especially when you are talking about a convention which is as about as fashionable as flares. (Ask your mother). One of the reasons that Baron over 2NT is relatively unpopular is that a lot of 2NT openings are opened with 2♣ and responder has made a weakish response, usually 2♠, so slams in minors are off the menu after the opening bid and response. The other reason is that many pairs will bid or rebid 2NT with a five card major, so Extended Stayman is needed to locate the 5 card major or any 4-4 major fits.

Your explanation of Baron shows that you understand the mechanics. However, as responder, I will initiate a Baron sequence for one of two reasons:

- 1) I am interested in a minor or major fit because I have a good hand (typically a good 9 or 10+ opposite a 21-22 2NT opening). If we find the fit, I will be investigating slam.
- 2) I am just as likely to have a 3 or 4 count and be looking for a major fit. Since we have discarded Stayman in favour of Baron, I must use Baron for the same purpose.

Thus, your assumption in the example, that responder is showing a good hand, is slightly flawed. However, responder is in charge and will make a move over $4 \checkmark$ if that is the case.

When very strong balanced hands are opened 2NT, there is an argument for using Baron rather than Stayman. The downside positions are that you cannot use Extended Stayman and sometimes the responder has to bid the major suit, 'wrong siding' the final contract.

Baron over 1NT is a neat convention and you sacrifice the ability to use $2 \spadesuit$ as a transfer to clubs. This is no problem with a weak 1NT because it matters less who plays the contract. Thus we use a 2NT response as a transfer to either minor, correcting $3 \spadesuit$ to $3 \spadesuit$ when necessary.

If you want to use 2♠ as Baron over 1NT, you will have to put some work into remembering it because it is more complex than 2NT:3♠, although you can simplify it a bit.

1NT: 2♠ is Baron.

Opener rebids 2NT with a 4-3-3-3 and responder can use $3\clubsuit$ to ask for opener's 4 card suit $(3NT = \clubsuit)$

If Opener bids a suit, bypassing 2NT, the hand is now known to be either 4-4-3-2 or 5-3-3-2 in a minor. Note that there is a serious flaw if you frequently open 1NT with a five card major.

Thus: 1NT : 2♠

 $3 \clubsuit$ = Clubs and another (3 \ldot asks what other).

 $3 \blacklozenge$ = Diamonds and a major ($3 \blacktriangledown$ = which).

3♥ = Both majors.

 $3 \spadesuit = 5-3-3-2$ with clubs.

3NT = 5-3-3-2 with diamonds.

Note that opener bids the second suit when asked or bids 3NT when the second suit has been used to ask.

Thus, 1NT: 2♠

3♦ : 3♥ asks, doesn't show.

3NT: shows hearts.

Slam action by responder would be initiated by 4 of either minor, Blackwood or similar. Note that Baron is best reserved for strong responding hands (around 15+ over a strong NT, 17/18+ over weak) because Stayman is available on weaker hands (8+ over strong NT).

As you can see, one of the bigger sacrifices (as with all conventions) is memory load. However, it does fit very neatly together and that makes it much easier to remember. It is always up to the partnership to determine the costs and benefits of using a conventional method.

Is it Friday yet?

David

David Lusk

ABF Calendar - 2002

Date April	Event/Contact	Location/Phone
26-28	Senior Playoffs	TBA
20-20	Val Brockwell	(02) 6239 2265
May	vai Biockweii	(02) 0237 2203
TBA	Occania Congress	TBA
IDA	Oceania Congress Val Brockwell	
17.20		(02) 6239 2265
17-20	Autumn National Teams	Adelaide
	Dianne Marler	0414 689 620
	marler@arcom.com.au	
June		
6-10	McCance Trophy & VCC	
	Jenny Thompson	(03) 9885 0160
	bjpt@ozemail.com.au	
7-10	Barrier Reef Teams	Townsville
	Kim Ellaway	(07) 3855 3331
	qldbridge@ozemail.com.	au
13-23	PABF Championships	Bangkok
	Val Brockwell	(02) 6239 2265
29-	NZ Nationals	Hamilton
6 July	Fran Jenkins	+64 4 473 7748
J	fran@nzcba.co.nz	
July	11411 (1120 (1100 (1112	
19-	Australian National C'ships	s Hohart
2 Aug	_	(03) 6243 9319
2 mug	mlwhitehouse@bigpond.	` '
Angust	miwintenouse @ bigpond.v	COIII
August 16-31	WBF World Championships	Montrool
10-31	Val Brockwell	
G 4	=	(02) 6239 2265
Septem		C 1
16-31	Sydney Festival	Sydney
	Valerie Cummings	(02) 9959 4946
• •	vcummings@ozemail.com	
28-	Hans Rosendorff Teams	Perth
1 Oct		(08) 9384 3350
Octobe		
18-20	Australian Swiss Pairs	Launceston
	Norma Smith	(03) 6327 3371
	dsmith@microtech.com.	au
Novem	ber	
7-9	Spring Nat Women's Tms	Sydney
(Qual)	Frank Budai	
	budai@all.com.au	
10	Spring Nat Women's Tms	Sydney
(Final)	Frank Budai	
11-13	Spring Nat Open Teams	Sydney
(Qual)	Frank Budai	, ,
14	Spring Nat Open Teams	Sydney
(Final)	Frank Budai	J J
15-17	GNOT Final	Sydney
10 11	John Brockwell	(02) 6246 5093
	jbrockwell@ozemail.com	
17	Provincial Pairs	
1/	John Brockwell	Sydney (02) 6246 5003
	JOHN DIOCKWEII	(02) 6246 5093

Q-Plus Bridge

EASY TO PLAY — HARD TO BEAT.

\$89.95 (postage and GST included)

Features:

- * Plays Acol (basic, intermediate, advanced), Precision, Standard American (basic, advanced), Kaplan Sheinwold
- * Strong overall standard of bidding and play
- * Over 150 conventions you can configure in the system you select to play, via an integrated convention editor
- * Duplicate and/or Rubber scoring
- * 5 levels of difficulty in play and bidding
- * Select your favourite lead and signalling options
- * Explains bids and alerts, with context sensitive help on all bids. Help on bids also.
- * Full log of hands, including bidding and play for later analysis
- * Hundreds of hands from various International tournaments for you to test your play against the world's experts.
- * IBM computer required (486 or better) 4M RAM, 4M memory
- * Can be played by two people over a TCP/IP internet or modem connection

Available on CD for Win 3.1/95/98/NT/2000/ME. CD allows user to play in English, French or German. If you are upgrading from version 5 or 5.5 the price is \$53.95.

----000----

ACOL Bidding Trainer

\$109.95 (postage and GST included)

A new interactive CD-Rom for **Acol Bidding with Bernard Magee** (**Mr Bridge**). With voice and text explanations, this has to be the future of bridge software. Bernard explains why your bids are wrong or right and then at the end of each auction he gives a detailed account of the bidding. As well as an invaluable tool to practise and learn, you are also able to play the hands.

The program takes you from the very basics of Acol all the way through the maze of bidding technique. The program includes Transfers and Key-card Blackwood as well as all sorts of bidding tactics and tests of judgement.

Any Acol player should take advantage of this superb innovation. You are sure to learn a lot and have a great deal of fun.

Available, with comprehensive instruction manual. Will run on any standard PC under Windows 95/98/NT/ME or 2000.

----000----

Bridge Baron 11

\$109.95 (includes postage anywhere in Australia)

The world's most popular game for Windows 95/98/NT/ME, it has over 2 billion random bridge hands. You can bid with Standard American, Acol or 2/1 Game Force. Lots of Conventions, and many other features.

Available From: Dennis Yovich

PO Box 70	Ph:	(08) 9420 2458
Leederville	Fax:	(08) 9341 4547
WA 6007	Email:	dyovich@iinet.net.au

Letters to the Editors

MASTERPOINT SCHEME

While pondering the masterpoint scheme, I noted David Stern's comments in the latest ABF Newsletter (Issue 93, Jan 2002). The scheme seems not to reflect bridge playing capability.

Surely a Grand Master should be a person whose playing ability approaches that of a Tim Seres, if we do not want to devalue that term. What is the ultimate value of masterpoints if they do not reflect a player's current capability? My observation is that even mediocre bridge players can achieve the necessary 1000 masterpoints over time. The scheme should be examined in the light of real ability. Perhaps a handicap system better reflects current playing ability.

The masterpoint scheme has been continually devalued down the years, most recently by the proliferation of gold points via the GNOT. The comment is often made that, other than the ABF Newsletter and a public liability insurance policy, clubs benefit little from the system; it acts merely as a source of revenue for the ABF.

Considering the 'purchasing of MPs', the table below reflects my own performance at the Summer Festival of Bridge just concluded in Canberra.

Event	Cost	Gold Pts	\$/GP
Seniors Teams	\$97.50	8.86	11.00
Swiss Pairs	\$35.00	1.32	26.51
Open Teams	\$162.50	10.40	15.62
Mixed Teams	\$55.00	1.65	33.33
Total	\$350.00	22.23	15.74

When I first played in Canberra in 1993, each mixed team win gained 1.28 masterpoints. This has gradually been eroded to 0.35 MP. Surely the quality of this field has not sunk to one quarter of the 1993 level! Incidentally, this event is now the most expensive of the Festival. The weighting needs to be reassessed to reflect the talents of the different fields.

I have previously raised with the NSWBA its seemingly endless ability to have a plethora of red point events at its Sydney premises. This is to the detriment of other clubs who are allotted red point events to a strict formula to which the NSWBA apparently exempts itself.

All this is extremely discouraging to the average club player.

As a corollary, when hiring professionals, perhaps masterpoints should be granted at a reduced 50% level as in some club supervised bridge. Also a professional's table etiquette should be to discuss the hands with the

client at the close of play and not at the table, which is embarrassing to opponents. Nor should professionals gratuitously comment that 'declaring opponent could have made the contract by such and such means'.

> Kenneth F Storr St Leonards, NSW.

LIFE IS LIKE A HOUSE OF CARDS

Thank-you for a hand in need!

I have been deeply convinced that life is like a house of cards. Life scattered before me in the Hotel Foyer of Hyatt Canberra between two sessions of the Australian Open Pairs Championship. A distinguished tournament with great tradition and a powerful international attendance was not the reason for my moment of weakness. I am in fact used to the emotions and pressures of the demanding game of bridge. I was not fazed by playing in the Double Bay Bridge Club, when I played for high stakes with my partner bidding 5 clubs and going down 9 (when 4 spades was cold for 10 tricks). I was not fazed then nor did I suffer a nervous breakdown but I did faint unexpectedly for the first time at the Australian Open walking through the hotel foyer.

Suddenly my heart failed. They say that everyone has their Guardian Angel. I guess my Guardian Angel spread his wings over me and soon I opened my eyes. I looked and saw a batallion of angels eager and rushing to my assistance. This wasn't an out-of-body experience but a hand from friends, peers and total strangers. I would like to sincerely thank one of the tournament staff, a lady who gave me a great deal of assistance and compassion. I would also like to thank my close friends who moved quickly.

I would like to thank my dear friend Marek Borewicz and Dr. Calin Gruja who assisted me and called for an ambulance. Grateful for the prompt assistance, I found myself quickly in the emergency room in hospital, where I had a further three dramatic acts. I am thankful for the



professional hospital staff and their assistance that brought me back to draw yet another card at the mystery of life. I would also like to thank my wife, Irene, and my kids who came to Canberra that night to visit me, with my wife staying back a further week at my bedside.

Unfortunately, my accident did not allow me to complete the tournament with my team-mates, Grynberg, Evans, Buchen, Green and Stern. They finished third in their group and most likely would have played better if not for their concern for my health. Now back on my feet, I hope I will have the pleasure of playing with them on many more occasions.

I would also like to thank all the bridge players who visited me in hospital. But most of all, I would like to leave you with my deep conviction that life is very much like a house made out of cards. Life, chance and opportunity does come to all and it is in recovery that we should stretch out to discovery. If we are going to wait until everything is right before we do anything big, we will never do anything big!

All's well that ends well. With all the thankful help that I received from all those people, I was able to return to my little house of scattered cards with yet another chance to play many more slams, I hope.

Wally Malaczynski

ABTA Update

At the Australian Bridge Teachers Association AGM in Canberra on the 20th January, the following executive were elected:

President: Lorraine Harkness

Vice President: Nick Hughes Jean Rennick Secretary: Treasurer: Colin Mitchell


Regarding a proposal put forward for discussion by the President for accreditation of Bridge Teachers at 3 levels, it was decided by the members that with the limited resources available, it was better to continue the policy of Teacher Training Seminars at this time.

Our thanks go to the ABF for helping us in this project. As a result, the weekend Seminar in Melbourne in August will go ahead as planned, especially after our very successful Sydney Seminar last October.

At the Gold Coast Congress, guest speakers included PO Sundelin & Mike Pomfrey. Keith McDonald launched the new "PLAY BRIDGE" by Joan Butts - a new workbook for the absolute Beginner and recommended for the Beginners Classes.

> Lorraine Harkness ABTA President

DEALING MACHINE



Automatically deal your board sets for club sessions, congresses and teaching classes. Can deal flushed decks or use bar-coded cards available from us. Deals a hand in 8 seconds. Deals can be randomly generated or you can specify hand types.

LATEST NEWS: A new option on our current dealing machine will allow you to deal your ordinary cards. No bar codes needed. For information and pricing please contact EBA.

BRIDGE BOARDS FOR SALE

Available in sets of 1-32 or 1-36 Top quality unbreakable plastic in: White, Light Blue, Dark Blue, Dark Green, Light Green, Black, Yellow, Maroon, Bright Red and Orange

\$2-90 each or \$80 for a set of 32 or \$90 for a set of 36 (plus postage)

Can be used with dealing machine as cards can be dealt directly into the board.

CARDS

NEW - Plastic Cards (bar coded) \$4.50 a deck. Discount for larger quantities. Quality plastic coated cards available for \$3.50 a deck. Can be used in the dealing machine. High quality plastic cards (not bar-coded) \$4.00 per deck (plus postage). Discount for quantities above 100.

For information and ordering contact:

Dennis Yovich Ph: (08) 9420 2458

> (08) 9341 4547 Fax:

Email: dyovich@iinet.net.au

Martin Willcox Ph: (041) 9380 392

> (03) 9753 2022 Fax: Email: rissole@bigpond.com

Electronic Bridge Accessories Pty Ltd. PO Box 70, Leederville, WA 6007



7	Tournament Results	National O				National Seniors Teams:	
		ROUND-OF-S				Qualifying:	
	MMER FESTIVAL OF BRIDGE	Cummings	99	Coles	67	1 Haughie	203
So	UTH-WEST PACIFIC TEAMS:	Courtney	143	McManus	76	W. Haughie, J. Borin,	
HY	ATT:	Rothfield	74	Grynberg	65	Z. Nagy, R. Klinger	151
1	Otvosi 290	Neill	121	Brayshaw	80	=2 Evans	171
	E. Otvosi, M. Borewicz, E. Erichsen,	Braithwaite		De Luca	66	R. Evans, P. Buchen,	
	J. Romanski, M. Szymanowski	Haffer	86	Bourke	82	V. Muntz, B. Tencer	151
2	Neill 278	Thomson	107	Ziggy	105	=2 Westwood	171
	B. Neill, J. Roberts, R. Fruewirth,	Otvosi	130	Genc	50	W. Westwood, R. Januszk	ke,
	M. Mullamphy, P. Smith, P. Yovich	Quarter-Fir	NALS			H. Bettman, L. Kalmin	1.62
3	Haffer 268	Courtney	118	Cummings	96	4 Kent	163
	J. Haffer, P. Reynolds,	Neill	120	Rothfield	60	J.Kent, M. Kent,	
	A. Peake, A. Kanetkar	Braithwaite	88	Haffer	74	C. Rothfield, J. RothfieldThorp	162
4	Rothfield 266	Otvosi	150	Thompson	60	B. Thorp, T. Skinner,	102
	C. & J. Rothfield, S. Browne,	SEMI-FINALS				H. Ali, G. Riszko	
_	S. Henry, S. Blackstock	Courtney	162	Neill	56	6 Moss	162
=5	De Luca 247	Braithwaite	132	Otvosi	72	T. Moss, D. Zines,	102
	A. De Luca, D. Lusk, S. Lusk,	FINAL				B. McDonald, A. Walsh,	
_	P. Fordham, A. Lasocki	Braithwaite	152	Courtney	89	M. Hughes, P. Wyer	
=5	Courtney 247			·	0)	Round-Of-Six:	
	M. Courtney, P. Gill, T. Lloyd,	National W	OME	n's Teams:		1 Haughie	278
7	J. Courtney, K. Dalley Thompson 244	QUALIFYING:				2 Westwood	252
7	Thompson 244 B. Thompson, C. Hughes,	1 Bourke			183	3 Moss	251
	M. Thomson, K. Bagchi			Hay, F. Beale		4 Evans	246
	N. Rosendorff, D. Lilley		, S. L	usk, T. Tully		5 Kent	230
8	Coles 241	2 Russell			174	6 Thorp	221
O	B. Coles, D. Appleton,			V. Cornell,		FINAL	
	B. Coles, B. Hippicton,	A Russe		Simpoon			
	M. Wilkinson, M. Abrahams			Simpson	1	Haughie 169 Westwood	106
Ry	M. Wilkinson, M. Abrahams	3 Murray-	-Whi	te	164	C	106
	DGES:	3 Murray- J. Collins	-Whi s, C. 1	te Lachman,		0-299ers Teams:	
	DGES:	3 Murray- J. Collins S. Murra	- Whi s, C. l y-Wh	te Lachman, nite, H. Snasl	hall	0-299ers Teams: 1 Goss	106
	Cummings 273	3 Murray- J. Collins S. Murra 4 Travis	- Whi s, C. l y-Wh	te Lachman, nite, H. Snasl	hall 163	0-299ers Teams:	
	Cummings 273 V. Cummings, P. Newman,	3 Murray- J. Collins S. Murra 4 Travis J. Alabas	·Whi s, C. I y-Wh ter, V	te Lachman, nite, H. Snasl . Biltoft, A. C	hall 163 Clark,	0-299ERS TEAMS: 1 Goss B. Goss, D. Turner, P. Waight, G. Hutchins	
	Cummings 273 V. Cummings, P. Newman, D. Beauchamp, R. Klinger,	3 Murray- J. Collins S. Murra 4 Travis J. Alabas J.Cormad	·Whi s, C. I y-Wh ter, V	te Lachman, nite, H. Snasl . Biltoft, A. C . Havas, B. T	hall 163 Clark, Fravis	0-299ers Teams: 1 Goss B. Goss, D. Turner,	160
1	Cummings 273 V. Cummings, P. Newman, D. Beauchamp, R. Klinger, E. Chadwick	 3 Murray- J. Collins S. Murra 4 Travis J. Alabass J.Cormac 5 Church 	·Whi s, C. I y-Wh ter, V ck, E	te Lachman, nite, H. Snasl Biltoft, A. C Havas, B. T	hall 163 Clark,	0-299ERS TEAMS: 1 Goss B. Goss, D. Turner, P. Waight, G. Hutchins 2 Bugeia	160
1	Cummings 273 V. Cummings, P. Newman, D. Beauchamp, R. Klinger, E. Chadwick Braithwaite 259 A. Braithwaite, A. Turner, M. Cornell, G. Hallberg,	3 Murray- J. Collins S. Murra 4 Travis J. Alabas J.Cormac 5 Church S. Bird, I	-Whi s, C. l y-Wh tter, V ck, E.	te Lachman, nite, H. Snasl Biltoft, A. C Havas, B. T	hall 163 Clark, Fravis	0-299ERS TEAMS: 1 Goss B. Goss, D. Turner, P. Waight, G. Hutchins 2 Bugeia N. Bugeia, A. Marshall,	160
2	Cummings 273 V. Cummings, P. Newman, D. Beauchamp, R. Klinger, E. Chadwick Braithwaite 259 A. Braithwaite, A. Turner, M. Cornell, G. Hallberg, L. Wright, R. Jedrychowsky	3 Murray- J. Collins S. Murra 4 Travis J. Alabas J.Cormac 5 Church S. Bird, I K. Creet	-Whi s, C. l y-Wh ter, V ck, E. N. Ch	te Lachman, nite, H. Snasl Biltoft, A. C Havas, B. T nurch, Ioffman	hall 163 Clark, Fravis 161	0-299ERS TEAMS: 1 Goss B. Goss, D. Turner, P. Waight, G. Hutchins 2 Bugeia N. Bugeia, A. Marshall, T. Marker, W. Smith	160 158
2	Cummings 273 V. Cummings, P. Newman, D. Beauchamp, R. Klinger, E. Chadwick Braithwaite 259 A. Braithwaite, A. Turner, M. Cornell, G. Hallberg, L. Wright, R. Jedrychowsky Grynberg 257	3 Murray- J. Collins S. Murra 4 Travis J. Alabas J.Cormac 5 Church S. Bird, I K. Creet =6 Thomps	-Whi s, C. I y-Wh ter, V ck, E. N. Ch , J. H	te Lachman, nite, H. Snash Biltoft, A. C Havas, B. T nurch, Ioffman	hall 163 Clark, Fravis	0-299ERS TEAMS: 1 Goss B. Goss, D. Turner, P. Waight, G. Hutchins 2 Bugeia N. Bugeia, A. Marshall, T. Marker, W. Smith 3 Cariola	160 158
2	Cummings 273 V. Cummings, P. Newman, D. Beauchamp, R. Klinger, E. Chadwick Braithwaite 259 A. Braithwaite, A. Turner, M. Cornell, G. Hallberg, L. Wright, R. Jedrychowsky Grynberg 257 R. Grynberg, R. Evans,	3 Murray- J. Collins S. Murra 4 Travis J. Alabas: J. Cormac 5 Church S. Bird, I K. Creet =6 Thomps A. Booth	-Whi s, C. I y-Wh ter, V ck, E. N. Ch , J. H on	te Lachman, hite, H. Snasl Biltoft, A. C. Havas, B. Taurch, Ioffman Del Piccolo,	hall 163 Clark, Fravis 161	0-299ERS TEAMS: 1 Goss B. Goss, D. Turner, P. Waight, G. Hutchins 2 Bugeia N. Bugeia, A. Marshall, T. Marker, W. Smith 3 Cariola V. Cariola, J. Clifton,	160 158
2	Cummings 273 V. Cummings, P. Newman, D. Beauchamp, R. Klinger, E. Chadwick Braithwaite 259 A. Braithwaite, A. Turner, M. Cornell, G. Hallberg, L. Wright, R. Jedrychowsky Grynberg 257 R. Grynberg, R. Evans, P. Buchen, W. Malaczynski,	3 Murray- J. Collins S. Murra 4 Travis J. Alabas J.Cormac 5 Church S. Bird, I K. Creet =6 Thomps	-Whi s, C. I y-Wh ter, V ck, E. N. Ch , J. H on n, J. D , L. S	te Lachman, hite, H. Snasl Biltoft, A. C. Havas, B. Taurch, Ioffman Del Piccolo, hiels,	hall 163 Clark, Fravis 161	O-299ERS TEAMS: 1 Goss B. Goss, D. Turner, P. Waight, G. Hutchins 2 Bugeia N. Bugeia, A. Marshall, T. Marker, W. Smith 3 Cariola V. Cariola, J. Clifton, R. Rajan, Y. Zhu	160 158
2 =3	Cummings 273 V. Cummings, P. Newman, D. Beauchamp, R. Klinger, E. Chadwick Braithwaite 259 A. Braithwaite, A. Turner, M. Cornell, G. Hallberg, L. Wright, R. Jedrychowsky Grynberg 257 R. Grynberg, R. Evans, P. Buchen, W. Malaczynski, M. Green, D. Stern	3 Murray- J. Collins S. Murra 4 Travis J. Alabas: J. Cormac 5 Church S. Bird, I K. Creet =6 Thomps A. Booth P. Evans,	-Whi s, C. I y-Wh ter, V ck, E. N. Ch , J. H on n, J. D , L. S	te Lachman, hite, H. Snash Biltoft, A. C. Havas, B. Taurch, Ioffman Del Piccolo, hiels, hompson	hall 163 Clark, Fravis 161	0-299ERS TEAMS: 1 Goss B. Goss, D. Turner, P. Waight, G. Hutchins 2 Bugeia N. Bugeia, A. Marshall, T. Marker, W. Smith 3 Cariola V. Cariola, J. Clifton, R. Rajan, Y. Zhu Australian Open Pairs:	160 158
2	Cummings 273 V. Cummings, P. Newman, D. Beauchamp, R. Klinger, E. Chadwick Braithwaite 259 A. Braithwaite, A. Turner, M. Cornell, G. Hallberg, L. Wright, R. Jedrychowsky Grynberg 257 R. Grynberg, R. Evans, P. Buchen, W. Malaczynski, M. Green, D. Stern Brayshaw 257	3 Murray- J. Collins S. Murra 4 Travis J. Alabass J. Cormac 5 Church S. Bird, I K. Creet =6 Thomps A. Booth P. Evans, K. Smith	ter, V. ck, E. N. Ch, J. H. on, L. S., J. T.	te Lachman, hite, H. Snash Biltoft, A. C. Havas, B. Taurch, loffman Del Piccolo, hiels, hompson	hall 163 Clark, Γravis 161	0-299ERS TEAMS: 1 Goss B. Goss, D. Turner, P. Waight, G. Hutchins 2 Bugeia N. Bugeia, A. Marshall, T. Marker, W. Smith 3 Cariola V. Cariola, J. Clifton, R. Rajan, Y. Zhu Australian Open Pairs: Final:	160158152
2 =3	Cummings 273 V. Cummings, P. Newman, D. Beauchamp, R. Klinger, E. Chadwick Braithwaite 259 A. Braithwaite, A. Turner, M. Cornell, G. Hallberg, L. Wright, R. Jedrychowsky Grynberg 257 R. Grynberg, R. Evans, P. Buchen, W. Malaczynski, M. Green, D. Stern Brayshaw 257 P. Brayshaw, C. Mulley, A. Clark,	3 Murray- J. Collins S. Murra 4 Travis J. Alabass J. Cormac 5 Church S. Bird, I K. Creet =6 Thomps A. Booth P. Evans, K. Smith =6 Robb	ter, V ck, E. N. Ch , J. H on , L. S , J. T w, N.	te Lachman, nite, H. Snasl Biltoft, A. C. Havas, B. Taurch, Ioffman Del Piccolo, hiels, hompson Bashar	hall 163 Clark, Γravis 161	0-299ERS TEAMS: 1 Goss B. Goss, D. Turner, P. Waight, G. Hutchins 2 Bugeia N. Bugeia, A. Marshall, T. Marker, W. Smith 3 Cariola V. Cariola, J. Clifton, R. Rajan, Y. Zhu AUSTRALIAN OPEN PAIRS: FINAL: 1 C. Baker - M. Ware	160158152615
2 =3	Cummings 273 V. Cummings, P. Newman, D. Beauchamp, R. Klinger, E. Chadwick Braithwaite 259 A. Braithwaite, A. Turner, M. Cornell, G. Hallberg, L. Wright, R. Jedrychowsky Grynberg 257 R. Grynberg, R. Evans, P. Buchen, W. Malaczynski, M. Green, D. Stern Brayshaw 257 P. Brayshaw, C. Mulley, A. Clark, P. Rogers, E. Havas, N. Ewart	3 Murray- J. Collins S. Murra 4 Travis J. Alabas: J. Cormac 5 Church S. Bird, I K. Creet =6 Thomps A. Booth P. Evans, K. Smith =6 Robb M. Aske J. Brown * Robb went the	ter, V. Ch., J. H. on J. L. S., J. T. w, N., hroug	te Lachman, hite, H. Snash Biltoft, A. C. Havas, B. Taurch, Hoffman Del Piccolo, hiels, hompson Bashar Robb h after a 4-book	hall 163 Clark, Fravis 161 160	O-299ERS TEAMS: 1 Goss B. Goss, D. Turner, P. Waight, G. Hutchins 2 Bugeia N. Bugeia, A. Marshall, T. Marker, W. Smith 3 Cariola V. Cariola, J. Clifton, R. Rajan, Y. Zhu AUSTRALIAN OPEN PAIRS: FINAL: 1 C. Baker - M. Ware 2 L. Wright - G. Hallberg 3 P. Gumby - W. Lazer PLATE:	160 158 152 615 567 567
2 =3	Cummings 273 V. Cummings, P. Newman, D. Beauchamp, R. Klinger, E. Chadwick Braithwaite 259 A. Braithwaite, A. Turner, M. Cornell, G. Hallberg, L. Wright, R. Jedrychowsky Grynberg 257 R. Grynberg, R. Evans, P. Buchen, W. Malaczynski, M. Green, D. Stern Brayshaw 257 P. Brayshaw, C. Mulley, A. Clark, P. Rogers, E. Havas, N. Ewart Ziggy 256	3 Murray- J. Collins S. Murra 4 Travis J. Alabass J. Cormac 5 Church S. Bird, I K. Creet =6 Thomps A. Booth P. Evans, K. Smith =6 Robb M. Aske J. Brown * Robb went the playoff again	ter, V. ck, E. N. Ch , J. H on , J. D , L. S , J. T w, N. hroug nst Th	te Lachman, hite, H. Snash Biltoft, A. C. Havas, B. Taurch, Hoffman Del Piccolo, hiels, hompson Bashar Robb h after a 4-book	hall 163 Clark, Fravis 161 160	O-299ERS TEAMS: 1 Goss B. Goss, D. Turner, P. Waight, G. Hutchins 2 Bugeia N. Bugeia, A. Marshall, T. Marker, W. Smith 3 Cariola V. Cariola, J. Clifton, R. Rajan, Y. Zhu AUSTRALIAN OPEN PAIRS: FINAL: 1 C. Baker - M. Ware 2 L. Wright - G. Hallberg 3 P. Gumby - W. Lazer PLATE: 1 Mott - Frazier	160 158 152 615 567 567 592
2 =3	Cummings 273 V. Cummings, P. Newman, D. Beauchamp, R. Klinger, E. Chadwick Braithwaite 259 A. Braithwaite, A. Turner, M. Cornell, G. Hallberg, L. Wright, R. Jedrychowsky Grynberg 257 R. Grynberg, R. Evans, P. Buchen, W. Malaczynski, M. Green, D. Stern Brayshaw 257 P. Brayshaw, C. Mulley, A. Clark, P. Rogers, E. Havas, N. Ewart Ziggy 256 S. Konig, J. Wallis, S. Burgess,	3 Murray- J. Collins S. Murra 4 Travis J. Alabas: J. Cormac 5 Church S. Bird, I. K. Creet =6 Thomps A. Booth P. Evans, K. Smith =6 Robb M. Aske J. Brown * Robb went ti playoff again ROUND-OF-S	ter, V. ck, E. N. Ch , J. H on , J. D , L. S , J. T w, N. hroug nst Th	te Lachman, hite, H. Snash Biltoft, A. C. Havas, B. Taurch, loffman Del Piccolo, hiels, hompson Bashar Robb h after a 4-bornompson.	hall 163 Clark, Fravis 161 160	0-299ERS TEAMS: 1 Goss B. Goss, D. Turner, P. Waight, G. Hutchins 2 Bugeia N. Bugeia, A. Marshall, T. Marker, W. Smith 3 Cariola V. Cariola, J. Clifton, R. Rajan, Y. Zhu AUSTRALIAN OPEN PAIRS: FINAL: 1 C. Baker - M. Ware 2 L. Wright - G. Hallberg 3 P. Gumby - W. Lazer PLATE: 1 Mott - Frazier 2 Darley - Ryan	160 158 152 615 567 567 592 579
1 2 =3 5	Cummings 273 V. Cummings, P. Newman, D. Beauchamp, R. Klinger, E. Chadwick Braithwaite 259 A. Braithwaite, A. Turner, M. Cornell, G. Hallberg, L. Wright, R. Jedrychowsky Grynberg 257 R. Grynberg, R. Evans, P. Buchen, W. Malaczynski, M. Green, D. Stern Brayshaw 257 P. Brayshaw, C. Mulley, A. Clark, P. Rogers, E. Havas, N. Ewart Ziggy 256 S. Konig, J. Wallis, S. Burgess, A. Bach, K. Dyke, R. Richman	3 Murray- J. Collins S. Murra 4 Travis J. Alabas: J. Cormac 5 Church S. Bird, I K. Creet =6 Thomps A. Booth P. Evans, K. Smith =6 Robb M. Aske J. Brown * Robb went the playoff again ROUND-OF-S 1 Bourke	ter, V. ck, E. N. Ch , J. H on , J. D , L. S , J. T w, N. hroug nst Th	te Lachman, hite, H. Snash Biltoft, A. C. Havas, B. Taurch, Hoffman Del Piccolo, hiels, hompson Bashar Robb h after a 4-bomompson.	hall 163 Clark, Γravis 161 160 ard	O-299ERS TEAMS: 1 Goss B. Goss, D. Turner, P. Waight, G. Hutchins 2 Bugeia N. Bugeia, A. Marshall, T. Marker, W. Smith 3 Cariola V. Cariola, J. Clifton, R. Rajan, Y. Zhu AUSTRALIAN OPEN PAIRS: FINAL: 1 C. Baker - M. Ware 2 L. Wright - G. Hallberg 3 P. Gumby - W. Lazer PLATE: 1 Mott - Frazier	160 158 152 615 567 567 592
2 =3	Cummings 273 V. Cummings, P. Newman, D. Beauchamp, R. Klinger, E. Chadwick Braithwaite 259 A. Braithwaite, A. Turner, M. Cornell, G. Hallberg, L. Wright, R. Jedrychowsky Grynberg 257 R. Grynberg, R. Evans, P. Buchen, W. Malaczynski, M. Green, D. Stern Brayshaw 257 P. Brayshaw, C. Mulley, A. Clark, P. Rogers, E. Havas, N. Ewart Ziggy 256 S. Konig, J. Wallis, S. Burgess, A. Bach, K. Dyke, R. Richman Bourke 250	3 Murray- J. Collins S. Murra 4 Travis J. Alabas: J. Cormac 5 Church S. Bird, I K. Creet =6 Thomps A. Booth P. Evans, K. Smith =6 Robb M. Aske J. Brown * Robb went ti playoff again ROUND-OF-S 1 Bourke 2 Travis	ter, V. ck, E. N. Ch , J. H on , J. D , L. S , J. T w, N. hroug nst Th	te Lachman, hite, H. Snash Biltoft, A. C. Havas, B. Taurch, loffman Del Piccolo, hiels, hompson Bashar Robb h after a 4-bomompson.	hall 163 Clark, Fravis 161 160 ard	0-299ERS TEAMS: 1 Goss B. Goss, D. Turner, P. Waight, G. Hutchins 2 Bugeia N. Bugeia, A. Marshall, T. Marker, W. Smith 3 Cariola V. Cariola, J. Clifton, R. Rajan, Y. Zhu AUSTRALIAN OPEN PAIRS: FINAL: 1 C. Baker - M. Ware 2 L. Wright - G. Hallberg 3 P. Gumby - W. Lazer PLATE: 1 Mott - Frazier 2 Darley - Ryan	160 158 152 615 567 567 592 579
1 2 =3 5	Cummings 273 V. Cummings, P. Newman, D. Beauchamp, R. Klinger, E. Chadwick Braithwaite 259 A. Braithwaite, A. Turner, M. Cornell, G. Hallberg, L. Wright, R. Jedrychowsky Grynberg 257 R. Grynberg, R. Evans, P. Buchen, W. Malaczynski, M. Green, D. Stern Brayshaw 257 P. Brayshaw, C. Mulley, A. Clark, P. Rogers, E. Havas, N. Ewart Ziggy 256 S. Konig, J. Wallis, S. Burgess, A. Bach, K. Dyke, R. Richman Bourke 250 T. & M. Bourke, A. Delivera,	3 Murray- J. Collins S. Murra 4 Travis J. Alabass J. Cormac 5 Church S. Bird, I K. Creet =6 Thomps A. Booth P. Evans, K. Smith =6 Robb M. Aske J. Brown * Robb went the playoff again ROUND-OF-S 1 Bourke 2 Travis 3 Russell	ter, V. ck, E. N. Ch , J. H on , J. D , L. S , J. T w, N. hroug nst Th	te Lachman, hite, H. Snash Biltoft, A. C. Havas, B. Taurch, loffman Del Piccolo, hiels, hompson Bashar Robb h after a 4-bomompson.	hall 163 Clark, Fravis 161 160 160 ard 268 266 257	O-299ERS TEAMS: 1 Goss B. Goss, D. Turner, P. Waight, G. Hutchins 2 Bugeia N. Bugeia, A. Marshall, T. Marker, W. Smith 3 Cariola V. Cariola, J. Clifton, R. Rajan, Y. Zhu AUSTRALIAN OPEN PAIRS: FINAL: 1 C. Baker - M. Ware 2 L. Wright - G. Hallberg 3 P. Gumby - W. Lazer PLATE: 1 Mott - Frazier 2 Darley - Ryan 3 Varadi - Varadi	160 158 152 615 567 567 592 579
1 2 =3 5 6	Cummings 273 V. Cummings, P. Newman, D. Beauchamp, R. Klinger, E. Chadwick Braithwaite 259 A. Braithwaite, A. Turner, M. Cornell, G. Hallberg, L. Wright, R. Jedrychowsky Grynberg 257 R. Grynberg, R. Evans, P. Buchen, W. Malaczynski, M. Green, D. Stern Brayshaw 257 P. Brayshaw, C. Mulley, A. Clark, P. Rogers, E. Havas, N. Ewart Ziggy 256 S. Konig, J. Wallis, S. Burgess, A. Bach, K. Dyke, R. Richman Bourke 250 T. & M. Bourke, A. Delivera, G. Jesner, E. Ramshaw, D. Smith	3 Murray- J. Collins S. Murra 4 Travis J. Alabas: J. Cormac 5 Church S. Bird, I K. Creet =6 Thomps A. Booth P. Evans, K. Smith =6 Robb M. Aske J. Brown * Robb went the playoff again ROUND-OF-S 1 Bourke 2 Travis 3 Russell 4 Robb	ter, V. ck, E. N. Ch , J. H on , J. D , L. S , J. T w, N. hroug nst Th	te Lachman, hite, H. Snash Biltoft, A. C. Havas, B. Taurch, Hoffman Del Piccolo, hiels, hompson Bashar Robb h after a 4-bomompson.	hall 163 Clark, Fravis 161 160 160 ard 268 266 257 234	O-299ERS TEAMS: 1 Goss B. Goss, D. Turner, P. Waight, G. Hutchins 2 Bugeia N. Bugeia, A. Marshall, T. Marker, W. Smith 3 Cariola V. Cariola, J. Clifton, R. Rajan, Y. Zhu Australian Open Pairs: Final: 1 C. Baker - M. Ware 2 L. Wright - G. Hallberg 3 P. Gumby - W. Lazer Plate: 1 Mott - Frazier 2 Darley - Ryan 3 Varadi - Varadi Australian Men's Pairs: 1 Del'Monte - Bach 2 Moren - Strong	160 158 152 615 567 567 592 579
1 2 =3 5	Cummings 273 V. Cummings, P. Newman, D. Beauchamp, R. Klinger, E. Chadwick Braithwaite 259 A. Braithwaite, A. Turner, M. Cornell, G. Hallberg, L. Wright, R. Jedrychowsky Grynberg 257 R. Grynberg, R. Evans, P. Buchen, W. Malaczynski, M. Green, D. Stern Brayshaw 257 P. Brayshaw, C. Mulley, A. Clark, P. Rogers, E. Havas, N. Ewart Ziggy 256 S. Konig, J. Wallis, S. Burgess, A. Bach, K. Dyke, R. Richman Bourke 250 T. & M. Bourke, A. Delivera, G. Jesner, E. Ramshaw, D. Smith Genc 248	3 Murray- J. Collins S. Murra 4 Travis J. Alabas: J. Cormac 5 Church S. Bird, I K. Creet =6 Thomps A. Booth P. Evans, K. Smith =6 Robb M. Aske J. Brown * Robb went ti playoff again ROUND-OF-S 1 Bourke 2 Travis 3 Russell 4 Robb 5 Church	ter, V. Ch., J. H. On., J. C. S., J. T. W., M., M., hrougnst The Six:	te Lachman, hite, H. Snash Biltoft, A. C. Havas, B. Taurch, loffman Del Piccolo, hiels, hompson Bashar Robb h after a 4-bomompson.	hall 163 Clark, Fravis 161 160 160 ard 268 266 257 234 222	O-299ERS TEAMS: 1 Goss B. Goss, D. Turner, P. Waight, G. Hutchins 2 Bugeia N. Bugeia, A. Marshall, T. Marker, W. Smith 3 Cariola V. Cariola, J. Clifton, R. Rajan, Y. Zhu AUSTRALIAN OPEN PAIRS: FINAL: 1 C. Baker - M. Ware 2 L. Wright - G. Hallberg 3 P. Gumby - W. Lazer PLATE: 1 Mott - Frazier 2 Darley - Ryan 3 Varadi - Varadi AUSTRALIAN MEN'S PAIRS: 1 Del'Monte - Bach	160 158 152 615 567 567 592 579
1 2 =3 5 6	Cummings 273 V. Cummings, P. Newman, D. Beauchamp, R. Klinger, E. Chadwick Braithwaite 259 A. Braithwaite, A. Turner, M. Cornell, G. Hallberg, L. Wright, R. Jedrychowsky Grynberg 257 R. Grynberg, R. Evans, P. Buchen, W. Malaczynski, M. Green, D. Stern Brayshaw 257 P. Brayshaw, C. Mulley, A. Clark, P. Rogers, E. Havas, N. Ewart Ziggy 256 S. Konig, J. Wallis, S. Burgess, A. Bach, K. Dyke, R. Richman Bourke 250 T. & M. Bourke, A. Delivera, G. Jesner, E. Ramshaw, D. Smith Genc 248 M. Genc, M. Perley,	3 Murray-J. Collins S. Murra 4 Travis J. Alabass J. Cormac 5 Church S. Bird, I K. Creet =6 Thomps A. Booth P. Evans, K. Smith =6 Robb M. Aske J. Brown * Robb went the playoff again ROUND-OF-S 1 Bourke 2 Travis 3 Russell 4 Robb 5 Church 6 Murray-V	ter, V. Ch., J. H. On., J. C. S., J. T. W., M., M., hrougnst The Six:	te Lachman, hite, H. Snash Biltoft, A. C. Havas, B. Taurch, loffman Del Piccolo, hiels, hompson Bashar Robb h after a 4-bomompson.	hall 163 Clark, Fravis 161 160 160 ard 268 266 257 234	O-299ERS TEAMS: 1 Goss B. Goss, D. Turner, P. Waight, G. Hutchins 2 Bugeia N. Bugeia, A. Marshall, T. Marker, W. Smith 3 Cariola V. Cariola, J. Clifton, R. Rajan, Y. Zhu Australian Open Pairs: Final: 1 C. Baker - M. Ware 2 L. Wright - G. Hallberg 3 P. Gumby - W. Lazer Plate: 1 Mott - Frazier 2 Darley - Ryan 3 Varadi - Varadi Australian Men's Pairs: 1 Del'Monte - Bach 2 Moren - Strong	160 158 152 615 567 567 592 579
1 =3 =3 5 6 7	Cummings 273 V. Cummings, P. Newman, D. Beauchamp, R. Klinger, E. Chadwick Braithwaite 259 A. Braithwaite, A. Turner, M. Cornell, G. Hallberg, L. Wright, R. Jedrychowsky Grynberg 257 R. Grynberg, R. Evans, P. Buchen, W. Malaczynski, M. Green, D. Stern Brayshaw 257 P. Brayshaw, C. Mulley, A. Clark, P. Rogers, E. Havas, N. Ewart Ziggy 256 S. Konig, J. Wallis, S. Burgess, A. Bach, K. Dyke, R. Richman Bourke 250 T. & M. Bourke, A. Delivera, G. Jesner, E. Ramshaw, D. Smith Genc 248 M. Genc, M. Perley, W. Burrows, A. Herries	3 Murray-J. Collins S. Murra 4 Travis J. Alabas: J. Cormac 5 Church S. Bird, I K. Creet =6 Thomps A. Booth P. Evans, K. Smith =6 Robb M. Aske J. Brown * Robb went the playoff again ROUND-OF-S 1 Bourke 2 Travis 3 Russell 4 Robb 5 Church 6 Murray-V FINAL	ter, V. ck, E. N. Ch, J. H. on I., J. T. w, N. hroughst The Six:	te Lachman, nite, H. Snash Biltoft, A. C. Havas, B. Taurch, Ioffman Del Piccolo, hiels, hompson Bashar Robb h after a 4-bos nompson.	hall 163 Clark, Fravis 161 160 160 ard 268 266 257 234 222 203	O-299ERS TEAMS: 1 Goss B. Goss, D. Turner, P. Waight, G. Hutchins 2 Bugeia N. Bugeia, A. Marshall, T. Marker, W. Smith 3 Cariola V. Cariola, J. Clifton, R. Rajan, Y. Zhu AUSTRALIAN OPEN PAIRS: FINAL: 1 C. Baker - M. Ware 2 L. Wright - G. Hallberg 3 P. Gumby - W. Lazer PLATE: 1 Mott - Frazier 2 Darley - Ryan 3 Varadi - Varadi AUSTRALIAN MEN'S PAIRS: 1 Del'Monte - Bach 2 Moren - Strong 3 Hall - Griffin	160 158 152 615 567 567 592 579
1 2 =3 5 6	Cummings 273 V. Cummings, P. Newman, D. Beauchamp, R. Klinger, E. Chadwick Braithwaite 259 A. Braithwaite, A. Turner, M. Cornell, G. Hallberg, L. Wright, R. Jedrychowsky Grynberg 257 R. Grynberg, R. Evans, P. Buchen, W. Malaczynski, M. Green, D. Stern Brayshaw 257 P. Brayshaw, C. Mulley, A. Clark, P. Rogers, E. Havas, N. Ewart Ziggy 256 S. Konig, J. Wallis, S. Burgess, A. Bach, K. Dyke, R. Richman Bourke 250 T. & M. Bourke, A. Delivera, G. Jesner, E. Ramshaw, D. Smith Genc 248 M. Genc, M. Perley, W. Burrows, A. Herries McManus 247	3 Murray-J. Collins S. Murra 4 Travis J. Alabass J. Cormac 5 Church S. Bird, I K. Creet =6 Thomps A. Booth P. Evans, K. Smith =6 Robb M. Aske J. Brown * Robb went the playoff again ROUND-OF-S 1 Bourke 2 Travis 3 Russell 4 Robb 5 Church 6 Murray-V	ter, V. Ch., J. H. On., J. C. S., J. T. W., M., M., hrougnst The Six:	te Lachman, hite, H. Snash Biltoft, A. C. Havas, B. Taurch, loffman Del Piccolo, hiels, hompson Bashar Robb h after a 4-bomompson.	hall 163 Clark, Fravis 161 160 160 ard 268 266 257 234 222	O-299ERS TEAMS: 1 Goss B. Goss, D. Turner, P. Waight, G. Hutchins 2 Bugeia N. Bugeia, A. Marshall, T. Marker, W. Smith 3 Cariola V. Cariola, J. Clifton, R. Rajan, Y. Zhu Australian Open Pairs: Final: 1 C. Baker - M. Ware 2 L. Wright - G. Hallberg 3 P. Gumby - W. Lazer Plate: 1 Mott - Frazier 2 Darley - Ryan 3 Varadi - Varadi Australian Men's Pairs: 1 Del'Monte - Bach 2 Moren - Strong 3 Hall - Griffin National Swiss Pairs:	160 158 152 615 567 567 592 579 564
1 =3 =3 5 6 7	Cummings 273 V. Cummings, P. Newman, D. Beauchamp, R. Klinger, E. Chadwick Braithwaite 259 A. Braithwaite, A. Turner, M. Cornell, G. Hallberg, L. Wright, R. Jedrychowsky Grynberg 257 R. Grynberg, R. Evans, P. Buchen, W. Malaczynski, M. Green, D. Stern Brayshaw 257 P. Brayshaw, C. Mulley, A. Clark, P. Rogers, E. Havas, N. Ewart Ziggy 256 S. Konig, J. Wallis, S. Burgess, A. Bach, K. Dyke, R. Richman Bourke 250 T. & M. Bourke, A. Delivera, G. Jesner, E. Ramshaw, D. Smith Genc 248 M. Genc, M. Perley, W. Burrows, A. Herries	3 Murray-J. Collins S. Murra 4 Travis J. Alabas: J. Cormac 5 Church S. Bird, I K. Creet =6 Thomps A. Booth P. Evans, K. Smith =6 Robb M. Aske J. Brown * Robb went the playoff again ROUND-OF-S 1 Bourke 2 Travis 3 Russell 4 Robb 5 Church 6 Murray-V FINAL	ter, V. ck, E. N. Ch, J. H. on I., J. T. w, N. hroughst The Six:	te Lachman, nite, H. Snash Biltoft, A. C. Havas, B. Taurch, Ioffman Del Piccolo, hiels, hompson Bashar Robb h after a 4-bos nompson.	hall 163 Clark, Fravis 161 160 160 ard 268 266 257 234 222 203	O-299ERS TEAMS: 1 Goss B. Goss, D. Turner, P. Waight, G. Hutchins 2 Bugeia N. Bugeia, A. Marshall, T. Marker, W. Smith 3 Cariola V. Cariola, J. Clifton, R. Rajan, Y. Zhu Australian Open Pairs: Final: 1 C. Baker - M. Ware 2 L. Wright - G. Hallberg 3 P. Gumby - W. Lazer Plate: 1 Mott - Frazier 2 Darley - Ryan 3 Varadi - Varadi Australian Men's Pairs: 1 Del'Monte - Bach 2 Moren - Strong 3 Hall - Griffin National Swiss Pairs: 1 R. Grynberg - D. Stern	160 158 152 615 567 567 592 579 564

Australian Mixed Teams:	GOLD COAST CONGRESS	2 Ziggy 199
1 Prescott 188	OPEN I AIRS.	S. Konig, J. Wallis, I. Del'Monte
M. Prescott, G. Bilski, H. Kno	ott Final:	A. Bach, R. Richman, K. Dyk
J. Simpson, D. Neumann	1 Melbourne - Pomfrey	3 Chadwick 193
=2 Parrott 182	2 Baker - De Ravin	E. Chadwick, A. Kanetkar,
D. Parrott, Y. Parrott,	3 Jacob - Jedrychowsky	B. Neill, R. Klinger
P. Colmer, B. Clarke	PLATE:	4 Robson 186
=2 Leach 203		M. Robson, B. Lee,
J. Leach, L. Gold,	2 Afflick - Strickland	R. Parker, P. Hainsworth
J. Ebery, L. Gold	3 Kaplan - Foster	Semi-Finals:
BRIDGE BUFFS BUTLER PAIRS:	"A" Consolation:	Ziggy 130 Brifman 10
Section 1:	1 Havas - Wyer	Cornell 127 Antoff 8
	•	Final:
ε		Cornell 163 Ziggy 8
2 Gal - Fleischer 7		<i>CC.</i>
3 Van Vucht - Pearson 5		SENIORS TEAMS:
Section 2:	1 Robson - Lee	Qualifying:
1 Folkard - Bamborough 6	8	1 Varadi 194
2 Nielsen - Nielsen 5	88	L. Varadi, G. Varadi,
3 Guoth - Guoth 5		M. Foster, R. Cowan
Aust. Youth Championships:	1 Lees - Ginsberg	2 McGeary 184
Under 16 Pairs:	2 Fleischer - Gal	J. McGeary, N. Everingham,
1 J. Ascione - J. Howard	3 Watts - Moir	D. McCormack, P. McCormac
2 R. Meakins - J. Whyte	"D" Consolation:	3 Cohen 178
3 A. Edgtton - N. Edgtton	1 Palmer - Sykes	M. Cohen, S. Cohen,
Under 16 Teams:	2 Waszyrowski - Hardie	G. Abrahams, M. Rabie
1 Triple J	3 Dick - Dick	4 Goodyer 177
J. Howard, J. Ascione,	"E" Consolation:	T. Goodyer, C. Goodyer,
J. Whyte, R. Meakins	1 Ozanne - Ozanne	S. Robinson, G. Robinson
· · · · · · · · · · · · · · · · · · ·	2 Hume - Stirling	Final:
2 Gumption Seals	3 Wilcox - Watson	Varadi 133 McGeary 5
L. Dixon, L. Ginnan,	"F" Consolation:	•
S. Dixon, L. Stevenson	1 Rutkowski - Whitby	RESTRICTED TEAMS:
Youth Pairs:	2 Geursen - Jones	1 Sarten 224
1 N. Croft - A. Lasocki		D. Sarten, S. Sarten,
2 M. Abrahams - M. Wilkinson	3 Cornell - Blackham	H. Walsh, G. Walsh
3 T. Nunn - D. Wiltshire	"G" CONSOLATION:	2 Dormer 221
YOUTH TEAMS:	1 Snow - Yovich	A. Dormer, B. Ashwell,
1 N. Croft, A. Lasocki,	2 Ahrens - Pelly	G. Torelli, B. McLeod
T. Nunn, D. Wiltshire	3 McNeill - McNeill	3 Lyne 213
2 K. Dalley, J. Wyner	OPEN TEAMS:	M. Lyne, J. Lyne,
C. Prent, M. Dollan	QUALIFYING (AFTER 10 ROUNDS):	A. Frost, D. McMurray,
•	FIELD A:	Youth Individual:
3 L. Gold, K. Wan,	1 Brifman 197	1 Fiona Brown
G. Feiler, D, Krochmalik	M. Brifman, S. Browne	
AUSTRALIAN YOUTH TEAM PLAY-OF	G. Hallberg, R. Brightling	2 Peter Wilsmore
L. Gold, K. Wan,	2 Cornell 196	3 Michael Wilkinson
N. Croft, A. Lasocki 17	0	
defeated	M. Cornell, M. Mayer,	
J. Wyner, K. Dalley,	T. Jacob, R. Jedrychowsky	
M. Deaton, J. Williams 10	8 3 Hirst 190	Copy Deadline
	B. Hirst, J. Hassett,	
TRANS-TASMAN CHALLENGE:	H. Melbourne, M. Pomfrey	For Issue No 95, May 2002
New Zealand	4 Francis 183	April 25, 2002
N. Fung, C. Prent,	N. Francis, J. Rose,	Late submissions will be
M. Dollan, D. Molloy,	M. Moren, T. Strong	held over till
defeated	FIELD B:	Issue 96, July 2002
Australia B	1 Antoff 209	at the discretion of the Editors.
P. Wilsmore, L. Gold,	T. Antoff, A. Simpson,	
K. Wan, A. Greenwood	D. Beauchamp, P. Fordham	****

Book Reviews

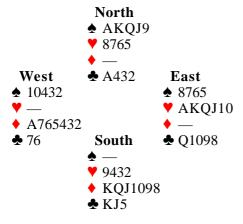
YOU NEED NEVER LOSE AT BRIDGE BY VICTOR MOLLO (BATSFORD, REPRINT).

Here at last is a reprint of the fourth book in Victor Mollo's outstanding "Menagerie" series. Three chapters, which inadvertently duplicated material from another book, "Masters and Monsters", have been replaced with material from Mollo's original magazine articles.

The well-known and loved cast of characters is present – the Hideous Hog, the Rueful Rabbit, Papa the Greek who would falsecard even with a singleton, Karapet, the unluckiest man alive, the Secretary Bird, and more. Each is, in his or her own way, a winner. As H.H. says, "Bridge is the medium in which they express themselves, each one doing his own thing, odd though it be."

Victor Mollo was a journalist and a top bridge player, and anyone who reads this book will recognise his sharp characterisations as representative of people they have met at the bridge table. The witty style makes for a very entertaining read. There is no need to plough through every hand in detail – the reader may enjoy the stories without delving too deeply into technical matters. The hands are contrived, and are interesting examples designed to fit in with the theme of the story.

In "The Rage of the Rabbit", South, the Rueful Rabbit, declares seven spades! (bidding omitted out of sensitivity).



On the lead of the ♠2, R.R. cashed four top trumps and then finessed in clubs. Next he played ♠K, followed by the Queen, then the Jack. For a while, West refused to cover, but his Ace was trapped, and R.R. still had the ♠K to enable him to enjoy the rest of the suit. Five spades, five diamonds and three clubs brought home the grand slam. Only by underleading the ♠A at trick one could the contract be beaten.

This is not really a book about bridge technique, although there are some exotic examples. Some of the hands are difficult, and on the surface are not suitable for beginners, and yet I would not deprive anyone of the sheer enjoyment of reading it. In fact, on reflection, maybe pleasure and enjoyment are the most important elements when starting a bridge career.

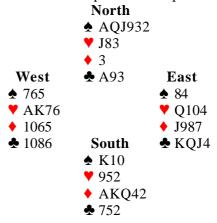
John Hardy

PLAY BRIDGE - A WORKBOOK FOR THE ABSOLUTE BEGINNER BY JOAN BUTTS (QUEENSLAND BRIDGE ASSOCIATION, BRISBANE, 2002, \$18.95)

"Very Impressive" was the consensus at the launch of Joan Butts new book at the recent Gold Coast Congress. Joan is a devotee of Audrey Grant, the world's top bridge teacher, and the initial focus is 100% on play, via "Starter Bridge". Very clever, since how can complete beginners understand bidding until they realise they must actually make the number of tricks to which they bid? With a comprehension of the basics of card play under their belt, the new player is now ready to take on the bidding.

Here the author has no illusions, or personal fancies. The student is introduced to the system and methods that those around them will be playing; five card majors, better minor, and yes, a 15-17 1NT opening, the notrump opening that 99% of the strong notrump world prefers.

The eight chapters, or lessons, each feature text, exercises, and four hands to play. This deal from Chapter 7 is typical of the minimal demands the practice deals place on the students:



North opens 1♠, South replies 2♠, at least 10 HCP, and North rebids 2♠ showing a six card suit. Knowing they have at least 8 trumps and the points for game, South bids 4♠. To make, North must first draw trumps, then cash the diamond winners, a realistic and attainable



challenge for a new player.

"Play Bridge" sports a two-tone aqua cover, with the title and author embossed in gold. The heart and diamond suit symbols are printed in red, and red is used freely for emphasis and to highlight important points. At 190 pages it is super value for a beginners' book.

"Play Bridge" represents the very latest in bridge teaching ideas and techniques and is a great credit to Joan and the OBA.

Paul Lavings

PROBABILITIES AND ALTERNATIVES IN BRIDGE BY ANTONIO VIVALDI AND GIANNI BARRACHO (BATSFORD BOOKS, LONDON, 2001, \$32.95)

This book starts with a claim not to be a study in mathematics, and neither it is. Indeed, the maths slightly over-complicates a succinct description of basic bridge probabilities. Armed with an arsenal of clear thinking and a table of breaks, thirteen interesting problems are examined. It appears likely that much of the discussion would normally take place in a bridge article, but hidden in the over-numerical analysis are some interesting ideas. The book is not one of 'pure' mathematics, considering such concepts as likely behaviour of opponents.

It is true that more than thirteen problems would be preferable, and that, as a mathematician, the reviewer did not find the computations threatening, but the book will be of value to the post-mortem enthusiast, especially for the tables of altered probability of breaks, on known division of outside suits.

David Appleton

THE TRICK RATIO PRINCIPLE (AN EXTENSION TO THE LAW OF TOTAL TRICKS) BY WILLIE JAGO (WILLIE JAGO, MELBOURNE, 2001, \$24.95)

Willie Jago has produced his best book to date, very readable and containing many excellent tips and strategies in both contested and uncontested auctions. For example, he suggests you avoid defending at the 2 level, adding that the safest time to sacrifice is when the trump total is high. Jago initially restates the fundamentals of the Law of Total Tricks as outlined by Larry Cohen in *'To Bid or Not To Bid'*. One of the cornerstones is that if the HCP are equally divided, the number of tricks that each side can make is equal to the number of trumps in each side's best fit.

Jago's discovery, which he calls the Trick Ratio Principle (TRP) is that this number increases by 1 trick for each extra 3 HCP that the partnership holds. The starting point is that if both sides hold 20 HCP and have 8 trumps, they can both make 8 tricks, and consequently if one side holds 23 HCP they can make 9 tricks (reducing the opponents to 7 tricks), since the number of tricks available on the hand will remain at 16. Thus, with an 8 card fit, a pair need 26 HCP for the major game (29 for minor game and 32 for small slam).

The adjunct to this is that the number of HCP required for a contract will REDUCE by 3 HCP for each extra trump that the partnership holds. Thus if the partnership has a 9 card fit they need only 23 HCP for a major game (26 for minor game, 29 for small slam) and thus if they have a 10-card fit 20 HCP will be enough for the major game (23 for the minor game and a mere 26 HCP will be enough for the slam).

Jago is at pains to point out the fine tuning required to cater for various factors such as suit texture, double fits, wasted honours and positive shape.

The book also deals with various conventions in some detail, such as Bergen Raises and Jacoby 2NT after major openings, Lebensohl, splinters, super-accepts, strong hand minor transfers, long suit trials, RKCB and cuebidding to slams. Included are many instructive hands played by experts in major championships, as well as many hands from the hundreds of computer simulations that Jago used to confirm his ideas. The book is intended for intermediate plus level, contains numerous tables and outlines the mathematics behind the theories. Well worth the \$25 price tag.

Richard Webb

MSA Holidays

163A East Boundary Rd, East Bentleigh Vic 3165. Tel (03) 9563 8499 Fax (03) 9563 7155 www.msatravel.com e-mail: john@msatravel.com

MAURITIUS BRIDGE TOUR

MAY 2002

Escorted by Christine Darrington

From	Economy Class	Business Class
Melbourne	\$ 2450	\$ 3590
Single Supplement	340	340

Deposit of \$400 per person required at time of booking and full payment by 01 April 2002

Inclusions:

- * Airfares with Air Mauritius from Australia
- * Departure taxes from Australia and Mauritius
- * 12 Nights accommodation at Island Sports Club Hotel
- * 12 Breakfasts and Dinners
- * 2 full day sightseeing tours

*Prices are subject to change without notice due to any currency fluctuations and variations to airfares and cost of services included.

Air Mauritius Flights

Depart Melbourne Wednesday 22 May at 10.45 pm Arrive Mauritius Thursday 23 May at 5.55 am Depart Mauritius Tuesday 04 June at 12.05 pm Arrive Melbourne Wednesday 05 June at 5.50 am

Obtain full details of the Tour from www.msatravel.com and download the application form.

*Fares from Adelaide, Brisbane and Sydney to Melbourne are not yet available. Passengers may make their own arrangements.

Bidding Into The 21st Century

TEST YOUR RESPONDING TO A 1♠ OPENING

How would you continue after the following sequence at pairs, nil vulnerable?

1♠* (Pass) ? * at least a 5 card suit

- 1) **♠**1082 **♥**7653 **♦**A64 **♣**J86
- 2) **♠**6 **♥**J87 **♦**QJ8763 **♣**1082
- 3) **♦**Q82 **♥**J86 **♦**Q742 **♣**J93
- 4) ♠8 ♥J1073 ♦10843 ♣9873
- 5) **♦**3 **♥**J103 **♦**Q8 **♣**KQ107632
- 6) **♦**3 **♥**QJ10963 **♦**K97 **♣**Q103
- 7) **♦** ♥Q8754 ◆AJ873 **♣**K103
- 8) **♦**K632 **♥**A8752 **♦**K63 **♣**3
- 9) **★**KJ932 **♥**32 **♦**10874 **♣**64
- 10) \$10987543 **♥**A7 **♦**A652 **♣**—
- 1) Pass. On flat, evenly divided deals your first mission is to go plus. Responding 2♠ is too likely to encourage partner to bid, or try for, game, leading to a minus. In these close positions a sound view is to be content to get what is yours. A raise to 2♠ may fool the opponents, but will always deceive partner. If the hand belongs to you, let the opponents push you higher. Don't push yourself higher. If you know the hand belongs to the opponents, let them have it with a minimum of information from you.
- 2) 1NT. Even though you don't have the six HCP partner expects for the response to an opening bid, the possibility of improving the contract makes 1NT a worthwhile risk. On a bad day partner will jump to 3♠ or 4♠, but on a good day you can pass partner's rebid of 2♠, 2♦ or 2♥. If opener rebids 2NT, not unlikely, then you can sign off in 3♠, with hopes of +110 for a great score.
- 3) Pass. This impoverished lot is similar to hand one. If partner has a good hand, then let the opponents push you higher. If opponents want to declare, then your queens and jacks will take tricks in defence. You would much rather defend than declare with only secondary honours, so pass.
- 4) Pass. You are so weak that you just want to retreat from the auction, in the hope that the opponents will take over and bid bloodlessly to their own contract. The danger is that partner has a strong hand, perhaps 18-19 balanced or semi-balanced, and is left in 1♠ when there are better spots on offer. A greater danger, against capable opponents, is that after 1♠ the bidding will proceed pass, pass, double, all pass. If opener is minimum your hand will prove useless, and a penalty of 500 or 800, 3 or 4 down, is the expectation.

- 5) 1NT. It would not be extraordinary to make a twoover-one with 8 HCP and a seven card suit, but this is not a quality hand deserving of such preferential treatment. In notrumps aces and kings are key cards alongside a strong seven card suit, being certain stoppers and adding to the trick count. A queen and a jack will be of little value in stemming the enemy attack. If passed out, 1NT could be a big success, and if partner bids over your 1NT, you can sign off in 3♣. The three level bid in a minor by the 1NT responder typically shows a seven card suit.
- 6) 2♥. This time your suit is a major, and it is too risky to chance being passed in 1NT. A better prospect is to bid 2♥, then 3♥, and make your contract. Your well textured suit should overcome most poor trump breaks.
- 7) 1NT. A 2♥ response is appealing, but how do you stop if there is no heart fit? If you plan to pass a 2NT rebid, then you are better off to reply 1NT and stop a level lower. Over opener's 2♠ or 2NT rebid you must continue with 3♠, which unfortunately is forcing. The real point is that a void in opener's first suit is an extreme negative, and responder should exercise caution early in the auction. If opener rebids 2♠ over 1NT, pass looks best. Over a 2♠ rebid responder's 3♥ shows 5-5 in diamond and hearts. If opener rebids 2♥ a wary 4♥ is recommended with that void in partner's first suit.
- 8) 4♣. Though rare, splinters are worth their weight in gold. With two small or three small opposite a singleton, the splintering side is operating with a 30-point pack. Some play splinters as 10+ HCP, but I prefer the traditional 9-12 HCP. Now if opener holds 15-16 HCP with no values in the splintered suit, slam is a possibility, with 17-18 HCP a probability.
- 9) 4♠. With 10 trumps go to the 4 level, except that it's not quite that simple. With 5 card support and a 5-3-3-2 shape responder should downgrade. However two doubletons tend to work well in creating extra tricks, and the immediate jump to 4♠ puts a lot of pressure on the opponents. Winning bridge players put pressure on the opponents, then capitalise on their errors. Without opposition pressure one can play very well indeed.
- 10) 2NT. The Jacoby 2NT response, a game force with 4+ trumps, is the most successful convention of the last 20 years an essential weapon. It creates the vital space necessary to confidently explore slam. If opener holds as little as ♠ AQJxx, ♥ Kxx, ♠ x, ♠ xxxx, 7♠ is cold, and it can be bid with confidence after opener conventionally bids 3♠ to show a singleton diamond. Though you only have 8 HCP, your hand overflows with controls and tricks.

Paul Lavings

Bridge Holidays

in 2002

with

RON & SUZIE KLINGER

In Australia:

Hamilton Island

28th May - 2nd June





Tangalooma Wild Dolphin Resort

(off Brisbane) 10th -16th August

Shoal Bay Country Club Hotel, NSW

3rd - 8th November

Also:

Norfolk Island

23th November - 1st December

Details, enquiries, brochures from

HOLIDAY BRIDGE

P.O. Box 140, Northbridge, NSW 1560

Telephone (02) 9958 5589 Fax (02) 9958 6382

Email suzieklinger@mail.com



Townsville Bridge Club

presents the

7TH ANNUAL BARRIER REEF CONGRESS

- A GOLD POINT EVENT -

To be held at the

Townsville Plaza Hotel

Friday to Monday

June 7th to 10th 2002

Swiss Teams - 5 sessions (Walk-in Pairs Friday Evening)

Entry Fees: \$440 per team

Enquiries:

Cecily Edye (07) 4772 2247

Elsie Stubbs (07) 4778 2835 Louise Connell email: teme@bigpond.com Postal Address:

Townsville Bridge Club

Box 1053

Aitkenvale QLD 4814 email: bridge@austar.net.au

*

Townsville - Sunshine Capital of North Queensland

McCutcheon Trophy - 2001 Final Standings

Dood Dougoussings Of All M	[aa4aa		Dog Dougousing, Life Man			D / D 6 ' #D '	134 4	
Best Performing: Of All M DEL'MONTE, Ishmael	NSW	488.49	Best Performing: Life Mast COWAN, Richard	NSW	191.54	Best Performing: *Region : EVANS, Glyn	ai Maste SA	e rs 56.93
NUNN, Tony	NSW	435.37	ABRAHAM, Mark	ACT	189.01	PUNTURIERO, Lidia	NSW	52.93
CHUA, Cathy	VIC	425.42	STRICKLAND, Trevor	QLD	171.72	STRAW, June	NSW	49.30
HINGE, Simon	VIC	424.81	ATKINSON, Graham	VIC	135.77	SKINNER, Rita	SA	42.75
DYKE, Kieran	NSW	405.04	SKINNER, Tony	NSW	135.14	LAURENSON, Laurie	WA	40.52
GOLD, Leigh	VIC	385.51	LEACH, Jane	VIC	134.56	HUGHES, Iris	SA	39.79
GASPAR, George	VIC	330.31	PHILLIPS, Shirley	NSW	125.05	HANNA, Dominic	SA	39.52
RICHMAN, Bob	NSW	325.31	BEDFORD-BROWN, Linda		119.05	BLAIR, Patricia	NSW	39.15
KLINGER, Ron	NSW NSW	306.66 306.19	ATKINSON, Jenny	VIC SA	117.49	MALEY, Jenny	WA	35.91
HANS, Sartaj Best Performing: Silver Gran			HECKER, Mary Best Performing: **Nation		111.83	HARRISON, Mary Best Performing: Regional	NSW Master	34.07
DEL'MONTE, Ishmael	NSW	488.49	MORAWIECKI, Roman	QLD	96.41	HARRIS, David	QLD	81.03
CHUA, Cathy	VIC	425.42	SEEFELD, Helga	WA	91.90	SFREDDO, Edi	SA	72.07
HINGE, Simon	VIC	424.81	HECKER, Robert	SA	90.64	McGINTY, Hugh	NSW	60.37
RICHMAN, Bob	NSW	325.31	FRANCO, Jackie	SA	84.94	AXFORD, Stan	WA	50.55
KLINGER, Ron	NSW	306.66	TALLY, Jim	WA	84.16	SMITH, Ken	WA	48.28
BOURKE, Margaret	ACT	288.79	PILLER, Wilhemina	WA	77.82	COVENTRY, Ron	SA	47.70
THOMSON, Matthew	NSW	288.73	LINDH, Eric	QLD	75.88	NORMAN, Barbara	SA	46.19
LAZER, Warren	NSW	286.89	HOLMAN, Verna	WA	73.12	KENNEDY, Peter	NSW	44.07
GUMBY, Pauline	NSW	280.91	JACOB, Midge	NSW	69.00	REID, Margaret	SA	42.99
SCHWABEGGER, Charlie	VIC Togtorg	274.83	WATERHOUSE, Mary	SA Mosto	68.41	CHIANG, Yet Kwong	NSW	42.53
Best Performing: Grand M NUNN, Tony	NSW	435.37	Best Performing: *National FOSTER, Julian	NSW	204.74	Best Performing: **Local		
DYKE, Kieran	NSW	405.04	CHIRA, Traian	VIC	160.69	PORTER, Matthew GREENWOOD, Allan	SA TAS	105.72 101.61
GOLD, Leigh	VIC	385.51	EMERSON, Susan	SA	141.97	DENNIS, Jonathan	NSW	81.98
GASPAR, George	VIC	330.31	DEAN, Sandy	QLD	141.34	HOOD, Jill	VIC	80.82
COLLINS, Jeannette	VIC	286.52	HEAIRFIELD, Ian	SA	132.42	WILSMORE, Peter	NSW	68.08
KLOFA, Stan	VIC	285.73	CHARLESWORTH, Thelma		129.07	GEROMBOUX, Daniel	ACT	62.45
PEAKE, Andrew	NSW	269.60	VAN JOLE, Nathan	QLD	128.79	MANDERSON, Desmond	NSW	49.12
EBERY, Jamie	VIC	267.80	WILLIAMS, Justin	SA	120.86	COATES, Sheryl	WA	47.08
LOWE, Leslie	NSW	267.77	RENTON, Heather	NSW	115.01	LEUNG, Julia	QLD	45.60
MARKEY, Philip	SA	263.84	JONSSON, Niclas	ACT	114.72	SHARP, Rene	NSW	43.45
Best Performing: Gold Life			Best Performing: National			Best Performing: *Local M		
DAVIS, Derrick	VIC	252.65	BROOKES, Ian	NSW	98.38	GINSBERG, Monica	NSW	97.23
WATTS, Marlene	NSW	233.85	HAVLICEK, Peter	VIC	98.16	CORLIS, Peter	NSW	85.21
MOIR, Deborah DE LUCA, Chas	NSW SA	224.43 218.21	SQUIRE, Mary SASSON, Clare	NSW NSW	91.39 91.30	HURD, Anthony	NSW	72.30
BRAYSHAW, Paul	WA	209.48	KOWALCZYK, Eva	NSW	85.99	OSMUND, James MOLIERE, Robert	QLD SA	66.76 56.18
			KROST, Barbara	NSW	79.39	CLIFTON, John		54.76
		192 66		11011	17.57	CLII TON, JOHN		J 4 ./0
DE LUCA, Attilio	SA	192.66 175.62		SA	79.31	MOIR Shelley	NSW NSW	51 74
DE LUCA, Attilio PRESCOTT, Michael	SA NSW	175.62	NASH, Bill	SA WA	79.31 76.35	MOIR, Shelley ADCOCK, Jacqueline	NSW	51.74 44.91
DE LUCA, Attilio PRESCOTT, Michael MERVEN, Marie	SA NSW WA	175.62 162.93	NASH, Bill DE ROSARIO, Clifford	WA	76.35	ADCOCK, Jacqueline	NSW NSW	44.91
DE LUCA, Attilio PRESCOTT, Michael	SA NSW	175.62	NASH, Bill			ADCOCK, Jacqueline FERGUSON, Andrew	NSW NSW ACT	44.91 43.00
DE LUCA, Attilio PRESCOTT, Michael MERVEN, Marie DE RAVIN, John	SA NSW WA NSW QLD	175.62 162.93 162.84 159.57	NASH, Bill DE ROSARIO, Clifford JOHNSON, Tim	WA VIC VIC	76.35 74.64	ADCOCK, Jacqueline FERGUSON, Andrew FRANKLIN, Deirdre	NSW NSW ACT NSW	44.91
DE LUCA, Attilio PRESCOTT, Michael MERVEN, Marie DE RAVIN, John BERGER, Tony	SA NSW WA NSW QLD	175.62 162.93 162.84 159.57	NASH, Bill DE ROSARIO, Clifford JOHNSON, Tim WAGNER, Norman	WA VIC VIC	76.35 74.64	ADCOCK, Jacqueline FERGUSON, Andrew	NSW NSW ACT NSW	44.91 43.00
DE LUCA, Attilio PRESCOTT, Michael MERVEN, Marie DE RAVIN, John BERGER, Tony Best Performing: Silver Li	SA NSW WA NSW QLD ife Mast NSW NSW	175.62 162.93 162.84 159.57 ers 187.71 178.71	NASH, Bill DE ROSARIO, Clifford JOHNSON, Tim WAGNER, Norman Best Performing: *State Mathematical	WA VIC VIC asters NSW SA	76.35 74.64 71.17 306.19 130.15	ADCOCK, Jacqueline FERGUSON, Andrew FRANKLIN, Deirdre Best Performing: Local Ma	NSW NSW ACT NSW asters	44.91 43.00 40.11
DE LUCA, Attilio PRESCOTT, Michael MERVEN, Marie DE RAVIN, John BERGER, Tony Best Performing: Silver Li BAKER, Colin WILKINSON, Michael CROFT, Nicolas	SA NSW WA NSW QLD ife Mast NSW NSW SA	175.62 162.93 162.84 159.57 ers 187.71 178.71 176.51	NASH, Bill DE ROSARIO, Clifford JOHNSON, Tim WAGNER, Norman Best Performing: *State Mathematical	WA VIC VIC asters NSW SA TAS	76.35 74.64 71.17 306.19 130.15 102.40	ADCOCK, Jacqueline FERGUSON, Andrew FRANKLIN, Deirdre Best Performing: Local Mandle MILLAR, John ARORA, Santosh LEE, Claire	NSW NSW ACT NSW asters QLD NSW VIC	44.91 43.00 40.11 50.31 45.62 39.55
DE LUCA, Attilio PRESCOTT, Michael MERVEN, Marie DE RAVIN, John BERGER, Tony Best Performing: Silver Li BAKER, Colin WILKINSON, Michael CROFT, Nicolas CROFT, Denis	SA NSW WA NSW QLD ife Mast NSW NSW SA QLD	175.62 162.93 162.84 159.57 ers 187.71 178.71 176.51 162.81	NASH, Bill DE ROSARIO, Clifford JOHNSON, Tim WAGNER, Norman Best Performing: *State Mathematical	WA VIC VIC asters NSW SA TAS SA	76.35 74.64 71.17 306.19 130.15 102.40 92.07	ADCOCK, Jacqueline FERGUSON, Andrew FRANKLIN, Deirdre Best Performing: Local Man MILLAR, John ARORA, Santosh LEE, Claire HOBDELL, Betty	NSW NSW ACT NSW asters QLD NSW VIC QLD	44.91 43.00 40.11 50.31 45.62 39.55 32.55
DE LUCA, Attilio PRESCOTT, Michael MERVEN, Marie DE RAVIN, John BERGER, Tony Best Performing: Silver Li BAKER, Colin WILKINSON, Michael CROFT, Nicolas CROFT, Denis LINDSAY, Jack	SA NSW WA NSW QLD ife Mast NSW NSW SA QLD NSW	175.62 162.93 162.84 159.57 ers 187.71 178.71 176.51 162.81 147.36	NASH, Bill DE ROSARIO, Clifford JOHNSON, Tim WAGNER, Norman Best Performing: *State Mathematical	WA VIC VIC asters NSW SA TAS SA QLD	76.35 74.64 71.17 306.19 130.15 102.40 92.07 88.36	ADCOCK, Jacqueline FERGUSON, Andrew FRANKLIN, Deirdre Best Performing: Local Man MILLAR, John ARORA, Santosh LEE, Claire HOBDELL, Betty LINES, Susan	NSW NSW ACT NSW asters QLD NSW VIC QLD VIC	44.91 43.00 40.11 50.31 45.62 39.55 32.55 32.54
DE LUCA, Attilio PRESCOTT, Michael MERVEN, Marie DE RAVIN, John BERGER, Tony Best Performing: Silver Li BAKER, Colin WILKINSON, Michael CROFT, Nicolas CROFT, Denis LINDSAY, Jack WILLIAMS, Heather	SA NSW WA NSW QLD ife Mast NSW NSW SA QLD NSW WA	175.62 162.93 162.84 159.57 ers 187.71 178.71 176.51 162.81 147.36 142.17	NASH, Bill DE ROSARIO, Clifford JOHNSON, Tim WAGNER, Norman Best Performing: *State Mathematical	WA VIC VIC asters NSW SA TAS SA QLD VIC	76.35 74.64 71.17 306.19 130.15 102.40 92.07 88.36 86.62	ADCOCK, Jacqueline FERGUSON, Andrew FRANKLIN, Deirdre Best Performing: Local Man MILLAR, John ARORA, Santosh LEE, Claire HOBDELL, Betty LINES, Susan SENDER, Sylvia	NSW NSW ACT NSW asters QLD NSW VIC QLD VIC QLD QLD	44.91 43.00 40.11 50.31 45.62 39.55 32.55 32.54 31.43
DE LUCA, Attilio PRESCOTT, Michael MERVEN, Marie DE RAVIN, John BERGER, Tony Best Performing: Silver Li BAKER, Colin WILKINSON, Michael CROFT, Nicolas CROFT, Denis LINDSAY, Jack WILLIAMS, Heather CORMACK, Jan	SA NSW WA NSW QLD ife Mast NSW NSW SA QLD NSW WA NSW	175.62 162.93 162.84 159.57 ers 187.71 178.71 176.51 162.81 147.36 142.17 141.76	NASH, Bill DE ROSARIO, Clifford JOHNSON, Tim WAGNER, Norman Best Performing: *State Mathematical	WA VIC VIC asters NSW SA TAS SA QLD VIC QLD	76.35 74.64 71.17 306.19 130.15 102.40 92.07 88.36 86.62 85.94	ADCOCK, Jacqueline FERGUSON, Andrew FRANKLIN, Deirdre Best Performing: Local Man MILLAR, John ARORA, Santosh LEE, Claire HOBDELL, Betty LINES, Susan SENDER, Sylvia WINDOWS, Alex	NSW NSW ACT NSW asters QLD NSW VIC QLD VIC QLD NSW	44.91 43.00 40.11 50.31 45.62 39.55 32.55 32.54 31.43 31.06
DE LUCA, Attilio PRESCOTT, Michael MERVEN, Marie DE RAVIN, John BERGER, Tony Best Performing: Silver Li BAKER, Colin WILKINSON, Michael CROFT, Nicolas CROFT, Denis LINDSAY, Jack WILLIAMS, Heather CORMACK, Jan MATTHEWS, Luke	SA NSW WA NSW QLD ife Mast NSW NSW SA QLD NSW WA NSW SA	175.62 162.93 162.84 159.57 ers 187.71 178.71 176.51 162.81 147.36 142.17 141.76 140.59	NASH, Bill DE ROSARIO, Clifford JOHNSON, Tim WAGNER, Norman Best Performing: *State Mathematical Martin Mar	WA VIC VIC asters NSW SA TAS SA QLD VIC QLD QLD	76.35 74.64 71.17 306.19 130.15 102.40 92.07 88.36 86.62 85.94 82.65	ADCOCK, Jacqueline FERGUSON, Andrew FRANKLIN, Deirdre Best Performing: Local Man MILLAR, John ARORA, Santosh LEE, Claire HOBDELL, Betty LINES, Susan SENDER, Sylvia WINDOWS, Alex DALY, John	NSW NSW ACT NSW asters QLD NSW VIC QLD VIC QLD NSW ACT	44.91 43.00 40.11 50.31 45.62 39.55 32.55 32.54 31.43 31.06 30.85
DE LUCA, Attilio PRESCOTT, Michael MERVEN, Marie DE RAVIN, John BERGER, Tony Best Performing: Silver Li BAKER, Colin WILKINSON, Michael CROFT, Nicolas CROFT, Denis LINDSAY, Jack WILLIAMS, Heather CORMACK, Jan MATTHEWS, Luke YANG, Kathy	SA NSW WA NSW QLD ife Mast NSW NSW SA QLD NSW WA NSW SA VIC	175.62 162.93 162.84 159.57 ers 187.71 178.71 176.51 162.81 147.36 142.17 141.76 140.59 138.06	NASH, Bill DE ROSARIO, Clifford JOHNSON, Tim WAGNER, Norman Best Performing: *State Mathematical Martin Mar	WA VIC VIC asters NSW SA TAS SA QLD VIC QLD QLD NSW	76.35 74.64 71.17 306.19 130.15 102.40 92.07 88.36 86.62 85.94 82.65 82.03	ADCOCK, Jacqueline FERGUSON, Andrew FRANKLIN, Deirdre Best Performing: Local Man MILLAR, John ARORA, Santosh LEE, Claire HOBDELL, Betty LINES, Susan SENDER, Sylvia WINDOWS, Alex DALY, John CHAO, Tom	NSW NSW ACT NSW asters QLD NSW VIC QLD VIC QLD NSW ACT VIC	44.91 43.00 40.11 50.31 45.62 39.55 32.54 31.43 31.06 30.85 29.46
DE LUCA, Attilio PRESCOTT, Michael MERVEN, Marie DE RAVIN, John BERGER, Tony Best Performing: Silver Li BAKER, Colin WILKINSON, Michael CROFT, Nicolas CROFT, Denis LINDSAY, Jack WILLIAMS, Heather CORMACK, Jan MATTHEWS, Luke YANG, Kathy SMALL, Anne	SA NSW WA NSW QLD ife Mast NSW SA QLD NSW WA NSW SA VIC NSW	175.62 162.93 162.84 159.57 ers 187.71 178.71 176.51 162.81 147.36 142.17 141.76 140.59 138.06 136.16	NASH, Bill DE ROSARIO, Clifford JOHNSON, Tim WAGNER, Norman Best Performing: *State Manney HANS, Sartaj WILTSHIRE, David GUARINO-WATSON, Adams FOREMAN, Carole WALFORD, Tony CHAN, Kevin HICKS, John O'BRIEN, Sue LYNCH, Mary WOODHEAD, Damon	WA VIC VIC asters NSW SA TAS SA QLD VIC QLD QLD NSW NSW	76.35 74.64 71.17 306.19 130.15 102.40 92.07 88.36 86.62 85.94 82.65	ADCOCK, Jacqueline FERGUSON, Andrew FRANKLIN, Deirdre Best Performing: Local Manual Miller, John ARORA, Santosh LEE, Claire HOBDELL, Betty LINES, Susan SENDER, Sylvia WINDOWS, Alex DALY, John CHAO, Tom EVANS, Val	NSW NSW ACT NSW asters QLD NSW VIC QLD VIC QLD NSW ACT VIC NSW	44.91 43.00 40.11 50.31 45.62 39.55 32.55 32.54 31.43 31.06 30.85 29.46 29.16
DE LUCA, Attilio PRESCOTT, Michael MERVEN, Marie DE RAVIN, John BERGER, Tony Best Performing: Silver Li BAKER, Colin WILKINSON, Michael CROFT, Nicolas CROFT, Denis LINDSAY, Jack WILLIAMS, Heather CORMACK, Jan MATTHEWS, Luke YANG, Kathy SMALL, Anne Best Performing: Bronze I	SA NSW WA NSW QLD ife Mast NSW SA QLD NSW WA NSW SA VIC NSW Life Mast	175.62 162.93 162.84 159.57 ers 187.71 178.71 176.51 162.81 147.36 142.17 141.76 140.59 138.06 136.16	NASH, Bill DE ROSARIO, Clifford JOHNSON, Tim WAGNER, Norman Best Performing: *State Manney HANS, Sartaj WILTSHIRE, David GUARINO-WATSON, Adams FOREMAN, Carole WALFORD, Tony CHAN, Kevin HICKS, John O'BRIEN, Sue LYNCH, Mary WOODHEAD, Damon Best Performing: State Manney	WA VIC VIC asters NSW SA TAS SA QLD VIC QLD QLD NSW NSW NSW sters	76.35 74.64 71.17 306.19 130.15 102.40 92.07 88.36 86.62 85.94 82.65 82.03 80.84	ADCOCK, Jacqueline FERGUSON, Andrew FRANKLIN, Deirdre Best Performing: Local Manual Miller, John ARORA, Santosh LEE, Claire HOBDELL, Betty LINES, Susan SENDER, Sylvia WINDOWS, Alex DALY, John CHAO, Tom EVANS, Val Best Performing:	NSW NSW ACT NSW asters QLD NSW VIC QLD VIC QLD NSW ACT VIC NSW Club M	44.91 43.00 40.11 50.31 45.62 39.55 32.55 32.54 31.43 31.06 30.85 29.46 29.16 Masters
DE LUCA, Attilio PRESCOTT, Michael MERVEN, Marie DE RAVIN, John BERGER, Tony Best Performing: Silver Li BAKER, Colin WILKINSON, Michael CROFT, Nicolas CROFT, Denis LINDSAY, Jack WILLIAMS, Heather CORMACK, Jan MATTHEWS, Luke YANG, Kathy SMALL, Anne Best Performing: Bronze I HAY, Jillian	SA NSW WA NSW QLD ife Mast NSW SA QLD NSW WA NSW SA VIC NSW Life Mast	175.62 162.93 162.84 159.57 ers 187.71 176.51 162.81 147.36 142.17 141.76 140.59 138.06 136.16 eters 191.13	NASH, Bill DE ROSARIO, Clifford JOHNSON, Tim WAGNER, Norman Best Performing: *State Manney HANS, Sartaj WILTSHIRE, David GUARINO-WATSON, Adams FOREMAN, Carole WALFORD, Tony CHAN, Kevin HICKS, John O'BRIEN, Sue LYNCH, Mary WOODHEAD, Damon Best Performing: State Manney NEUMANN, Dagmar	WA VIC VIC asters NSW SA TAS SA QLD VIC QLD QLD NSW NSW sters NSW	76.35 74.64 71.17 306.19 130.15 102.40 92.07 88.36 86.62 85.94 82.65 82.03 80.84	ADCOCK, Jacqueline FERGUSON, Andrew FRANKLIN, Deirdre Best Performing: Local Manual Miller, John ARORA, Santosh LEE, Claire HOBDELL, Betty LINES, Susan SENDER, Sylvia WINDOWS, Alex DALY, John CHAO, Tom EVANS, Val Best Performing: BRIFMAN, Mary-Anne	NSW NSW ACT NSW asters QLD NSW VIC QLD VIC QLD NSW ACT VIC NSW Club M NSW	44.91 43.00 40.11 50.31 45.62 39.55 32.55 32.54 31.43 31.06 30.85 29.46 29.16 Iasters 110.70
DE LUCA, Attilio PRESCOTT, Michael MERVEN, Marie DE RAVIN, John BERGER, Tony Best Performing: Silver Li BAKER, Colin WILKINSON, Michael CROFT, Nicolas CROFT, Denis LINDSAY, Jack WILLIAMS, Heather CORMACK, Jan MATTHEWS, Luke YANG, Kathy SMALL, Anne Best Performing: Bronze I HAY, Jillian LYONS, Frances	SA NSW WA NSW QLD ife Mast NSW SA QLD NSW WA NSW SA VIC NSW Life Mast ACT NSW	175.62 162.93 162.84 159.57 ers 187.71 176.51 162.81 147.36 142.17 141.76 140.59 138.06 136.16 eters 191.13 149.61	NASH, Bill DE ROSARIO, Clifford JOHNSON, Tim WAGNER, Norman Best Performing: *State Manney HANS, Sartaj WILTSHIRE, David GUARINO-WATSON, Adams FOREMAN, Carole WALFORD, Tony CHAN, Kevin HICKS, John O'BRIEN, Sue LYNCH, Mary WOODHEAD, Damon Best Performing: State Manney NEUMANN, Dagmar WOOD, Kerry	WA VIC VIC asters NSW SA TAS SA QLD VIC QLD QLD NSW NSW sters NSW QLD	76.35 74.64 71.17 306.19 130.15 102.40 92.07 88.36 86.62 85.94 82.65 82.03 80.84 113.05 92.92	ADCOCK, Jacqueline FERGUSON, Andrew FRANKLIN, Deirdre Best Performing: Local Manual Miller, John ARORA, Santosh LEE, Claire HOBDELL, Betty LINES, Susan SENDER, Sylvia WINDOWS, Alex DALY, John CHAO, Tom EVANS, Val Best Performing: BRIFMAN, Mary-Anne BARNES, Edward	NSW NSW ACT NSW asters QLD NSW VIC QLD VIC QLD NSW ACT VIC NSW Club M NSW NSW	44.91 43.00 40.11 50.31 45.62 39.55 32.55 32.54 31.43 31.06 30.85 29.46 29.16 Masters 110.70 91.08
DE LUCA, Attilio PRESCOTT, Michael MERVEN, Marie DE RAVIN, John BERGER, Tony Best Performing: Silver Li BAKER, Colin WILKINSON, Michael CROFT, Nicolas CROFT, Denis LINDSAY, Jack WILLIAMS, Heather CORMACK, Jan MATTHEWS, Luke YANG, Kathy SMALL, Anne Best Performing: Bronze I HAY, Jillian LYONS, Frances GRAEBNER, David	SA NSW WA NSW QLD ife Mast NSW SA QLD NSW WA NSW SA VIC NSW Life Mast	175.62 162.93 162.84 159.57 ers 187.71 176.51 162.81 147.36 142.17 141.76 140.59 138.06 136.16 eters 191.13	NASH, Bill DE ROSARIO, Clifford JOHNSON, Tim WAGNER, Norman Best Performing: *State Manney HANS, Sartaj WILTSHIRE, David GUARINO-WATSON, Adams FOREMAN, Carole WALFORD, Tony CHAN, Kevin HICKS, John O'BRIEN, Sue LYNCH, Mary WOODHEAD, Damon Best Performing: State Manney NEUMANN, Dagmar	WA VIC VIC asters NSW SA TAS SA QLD VIC QLD QLD NSW NSW sters NSW	76.35 74.64 71.17 306.19 130.15 102.40 92.07 88.36 86.62 85.94 82.65 82.03 80.84	ADCOCK, Jacqueline FERGUSON, Andrew FRANKLIN, Deirdre Best Performing: Local Mandem MILLAR, John ARORA, Santosh LEE, Claire HOBDELL, Betty LINES, Susan SENDER, Sylvia WINDOWS, Alex DALY, John CHAO, Tom EVANS, Val Best Performing: BRIFMAN, Mary-Anne BARNES, Edward MORGAN-KING, Pam	NSW NSW ACT NSW asters QLD NSW VIC QLD VIC QLD NSW ACT VIC NSW Club N NSW NSW SA	44.91 43.00 40.11 50.31 45.62 39.55 32.55 32.54 31.43 31.06 30.85 29.46 29.16 Masters 110.70 91.08 56.32
DE LUCA, Attilio PRESCOTT, Michael MERVEN, Marie DE RAVIN, John BERGER, Tony Best Performing: Silver Li BAKER, Colin WILKINSON, Michael CROFT, Nicolas CROFT, Denis LINDSAY, Jack WILLIAMS, Heather CORMACK, Jan MATTHEWS, Luke YANG, Kathy SMALL, Anne Best Performing: Bronze I HAY, Jillian LYONS, Frances	SA NSW WA NSW QLD ife Mast NSW SA QLD NSW WA NSW SA VIC NSW Life Mas ACT NSW SA	175.62 162.93 162.84 159.57 ers 187.71 176.51 162.81 147.36 142.17 141.76 140.59 138.06 136.16 eters 191.13 149.61 137.05	NASH, Bill DE ROSARIO, Clifford JOHNSON, Tim WAGNER, Norman Best Performing: *State Management Mana	WA VIC VIC asters NSW SA TAS SA QLD VIC QLD QLD NSW NSW sters NSW QLD QLD	76.35 74.64 71.17 306.19 130.15 102.40 92.07 88.36 86.62 85.94 82.65 82.03 80.84 113.05 92.92 90.68	ADCOCK, Jacqueline FERGUSON, Andrew FRANKLIN, Deirdre Best Performing: Local Manual Miller, John ARORA, Santosh LEE, Claire HOBDELL, Betty LINES, Susan SENDER, Sylvia WINDOWS, Alex DALY, John CHAO, Tom EVANS, Val Best Performing: BRIFMAN, Mary-Anne BARNES, Edward	NSW NSW ACT NSW asters QLD NSW VIC QLD VIC QLD NSW ACT VIC NSW Club M NSW NSW	44.91 43.00 40.11 50.31 45.62 39.55 32.55 32.54 31.43 31.06 30.85 29.46 29.16 Masters 110.70 91.08
DE LUCA, Attilio PRESCOTT, Michael MERVEN, Marie DE RAVIN, John BERGER, Tony Best Performing: Silver Li BAKER, Colin WILKINSON, Michael CROFT, Nicolas CROFT, Denis LINDSAY, Jack WILLIAMS, Heather CORMACK, Jan MATTHEWS, Luke YANG, Kathy SMALL, Anne Best Performing: Bronze I HAY, Jillian LYONS, Frances GRAEBNER, David EUSTACE, Greg	SA NSW WA NSW QLD ife Mast NSW SA QLD NSW WA NSW SA VIC NSW Life Mas ACT NSW SA NSW	175.62 162.93 162.84 159.57 ers 187.71 178.71 176.51 162.81 147.36 142.17 141.76 140.59 138.06 136.16 eters 191.13 149.61 137.05 113.61	NASH, Bill DE ROSARIO, Clifford JOHNSON, Tim WAGNER, Norman Best Performing: *State Management Mana	WA VIC VIC asters NSW SA TAS SA QLD VIC QLD QLD NSW NSW sters NSW QLD QLD QLD SA	76.35 74.64 71.17 306.19 130.15 102.40 92.07 88.36 86.62 85.94 82.65 82.03 80.84 113.05 92.92 90.68 90.06	ADCOCK, Jacqueline FERGUSON, Andrew FRANKLIN, Deirdre Best Performing: Local Mandiller MILLAR, John ARORA, Santosh LEE, Claire HOBDELL, Betty LINES, Susan SENDER, Sylvia WINDOWS, Alex DALY, John CHAO, Tom EVANS, Val Best Performing: BRIFMAN, Mary-Anne BARNES, Edward MORGAN-KING, Pam MILLER, Don	NSW NSW ACT NSW asters QLD NSW VIC QLD VIC QLD NSW ACT VIC NSW Club N NSW NSW SA NSW	44.91 43.00 40.11 50.31 45.62 39.55 32.55 32.54 31.43 31.06 30.85 29.46 29.16 Masters 110.70 91.08 56.32 56.28
DE LUCA, Attilio PRESCOTT, Michael MERVEN, Marie DE RAVIN, John BERGER, Tony Best Performing: Silver Li BAKER, Colin WILKINSON, Michael CROFT, Nicolas CROFT, Denis LINDSAY, Jack WILLIAMS, Heather CORMACK, Jan MATTHEWS, Luke YANG, Kathy SMALL, Anne Best Performing: Bronze I HAY, Jillian LYONS, Frances GRAEBNER, David EUSTACE, Greg TOOTELL, Peter HALMOS, Andrew McLAUCHLAN, Helen	SA NSW WA NSW QLD ife Mast NSW SA QLD NSW WA NSW SA VIC NSW Life Mas ACT NSW SA NSW SA NSW NSW	175.62 162.93 162.84 159.57 ers 187.71 178.71 176.51 162.81 147.36 142.17 141.76 140.59 138.06 136.16 eters 191.13 149.61 137.05 113.61 111.09 107.52 105.92	NASH, Bill DE ROSARIO, Clifford JOHNSON, Tim WAGNER, Norman Best Performing: *State Mathematical	WA VIC VIC asters NSW SA TAS SA QLD VIC QLD QLD NSW NSW Sters NSW QLD QLD SA QLD SA QLD SA SA	76.35 74.64 71.17 306.19 130.15 102.40 92.07 88.36 86.62 85.94 82.65 82.03 80.84 113.05 92.92 90.68 90.06 89.77 81.48 77.05	ADCOCK, Jacqueline FERGUSON, Andrew FRANKLIN, Deirdre Best Performing: Local Mandilland MILLAR, John ARORA, Santosh LEE, Claire HOBDELL, Betty LINES, Susan SENDER, Sylvia WINDOWS, Alex DALY, John CHAO, Tom EVANS, Val Best Performing: BRIFMAN, Mary-Anne BARNES, Edward MORGAN-KING, Pam MILLER, Don McLOUGHNEY, Ann	NSW NSW ACT NSW asters QLD NSW VIC QLD VIC QLD NSW ACT VIC NSW Club N NSW NSW SA NSW SA	44.91 43.00 40.11 50.31 45.62 39.55 32.54 31.43 31.06 30.85 29.46 29.16 Masters 110.70 91.08 56.32 56.28 45.54
DE LUCA, Attilio PRESCOTT, Michael MERVEN, Marie DE RAVIN, John BERGER, Tony Best Performing: Silver Li BAKER, Colin WILKINSON, Michael CROFT, Nicolas CROFT, Denis LINDSAY, Jack WILLIAMS, Heather CORMACK, Jan MATTHEWS, Luke YANG, Kathy SMALL, Anne Best Performing: Bronze I HAY, Jillian LYONS, Frances GRAEBNER, David EUSTACE, Greg TOOTELL, Peter HALMOS, Andrew McLAUCHLAN, Helen COLLINS, Terry	SA NSW WA NSW QLD ife Mast NSW SA QLD NSW WA NSW SA VIC NSW ACT NSW ACT NSW SA NSW SA VIC UITE Mast NSW SA VIC NSW Life Mast	175.62 162.93 162.84 159.57 ers 187.71 178.71 176.51 162.81 147.36 142.17 141.76 140.59 138.06 136.16 eters 191.13 149.61 137.05 113.61 111.09 107.52 105.92 104.28	NASH, Bill DE ROSARIO, Clifford JOHNSON, Tim WAGNER, Norman Best Performing: *State Management Mana	WA VIC VIC asters NSW SA TAS SA QLD VIC QLD QLD NSW NSW Sters NSW QLD QLD SA QLD SA QLD SA NSW	76.35 74.64 71.17 306.19 130.15 102.40 92.07 88.36 86.62 85.94 82.65 82.03 80.84 113.05 92.92 90.68 90.06 89.77 81.48 77.05 74.88	ADCOCK, Jacqueline FERGUSON, Andrew FRANKLIN, Deirdre Best Performing: Local Mandilland MILLAR, John ARORA, Santosh LEE, Claire HOBDELL, Betty LINES, Susan SENDER, Sylvia WINDOWS, Alex DALY, John CHAO, Tom EVANS, Val Best Performing: BRIFMAN, Mary-Anne BARNES, Edward MORGAN-KING, Pam MILLER, Don McLOUGHNEY, Ann KERI, Joseph WISMER, Stuart HU, Alan	NSW NSW ACT NSW asters QLD NSW VIC QLD VIC QLD NSW ACT VIC NSW Club N NSW NSW SA NSW SA QLD QLD VIC	44.91 43.00 40.11 50.31 45.62 39.55 32.55 32.54 31.43 31.06 30.85 29.46 29.16 fasters 110.70 91.08 56.32 56.28 45.54 42.98 40.54 36.11
DE LUCA, Attilio PRESCOTT, Michael MERVEN, Marie DE RAVIN, John BERGER, Tony Best Performing: Silver Li BAKER, Colin WILKINSON, Michael CROFT, Nicolas CROFT, Denis LINDSAY, Jack WILLIAMS, Heather CORMACK, Jan MATTHEWS, Luke YANG, Kathy SMALL, Anne Best Performing: Bronze I HAY, Jillian LYONS, Frances GRAEBNER, David EUSTACE, Greg TOOTELL, Peter HALMOS, Andrew McLAUCHLAN, Helen COLLINS, Terry MULLEY, Chris	SA NSW WA NSW QLD ife Mast NSW SA QLD NSW WA NSW SA VIC NSW ACT NSW ACT NSW SA VIC UITE Mast ACT NSW SA NSW SA NSW SA NSW NSW NSW VIC QLD WA WA	175.62 162.93 162.84 159.57 ers 187.71 178.71 176.51 162.81 147.36 142.17 141.76 140.59 138.06 136.16 eters 191.13 149.61 137.05 113.61 111.09 107.52 105.92 104.28 104.24	NASH, Bill DE ROSARIO, Clifford JOHNSON, Tim WAGNER, Norman Best Performing: *State Management Mana	WA VIC VIC asters NSW SA TAS SA QLD VIC QLD QLD NSW NSW sters NSW QLD QLD SA QLD SA NSW NSW	76.35 74.64 71.17 306.19 130.15 102.40 92.07 88.36 86.62 85.94 82.65 82.03 80.84 113.05 92.92 90.68 90.06 89.77 81.48 77.05 74.88 71.55	ADCOCK, Jacqueline FERGUSON, Andrew FRANKLIN, Deirdre Best Performing: Local Mandilland MILLAR, John ARORA, Santosh LEE, Claire HOBDELL, Betty LINES, Susan SENDER, Sylvia WINDOWS, Alex DALY, John CHAO, Tom EVANS, Val Best Performing: BRIFMAN, Mary-Anne BARNES, Edward MORGAN-KING, Pam MILLER, Don McLOUGHNEY, Ann KERI, Joseph WISMER, Stuart HU, Alan BENNETT, Fred	NSW NSW ACT NSW asters QLD NSW VIC QLD VIC QLD NSW ACT VIC NSW NSW NSW SA NSW SA NSW SA QLD VIC NSW	44.91 43.00 40.11 50.31 45.62 39.55 32.55 32.54 31.06 30.85 29.46 29.16 fasters 110.70 91.08 56.32 56.28 45.54 42.98 40.54 36.11 33.81
DE LUCA, Attilio PRESCOTT, Michael MERVEN, Marie DE RAVIN, John BERGER, Tony Best Performing: Silver Li BAKER, Colin WILKINSON, Michael CROFT, Nicolas CROFT, Denis LINDSAY, Jack WILLIAMS, Heather CORMACK, Jan MATTHEWS, Luke YANG, Kathy SMALL, Anne Best Performing: Bronze I HAY, Jillian LYONS, Frances GRAEBNER, David EUSTACE, Greg TOOTELL, Peter HALMOS, Andrew McLAUCHLAN, Helen COLLINS, Terry	SA NSW WA NSW QLD ife Mast NSW SA QLD NSW WA NSW SA VIC NSW ACT NSW ACT NSW SA NSW SA VIC UITE Mast NSW SA VIC NSW Life Mast	175.62 162.93 162.84 159.57 ers 187.71 178.71 176.51 162.81 147.36 142.17 141.76 140.59 138.06 136.16 eters 191.13 149.61 137.05 113.61 111.09 107.52 105.92 104.28	NASH, Bill DE ROSARIO, Clifford JOHNSON, Tim WAGNER, Norman Best Performing: *State Management Mana	WA VIC VIC asters NSW SA TAS SA QLD VIC QLD QLD NSW NSW Sters NSW QLD QLD SA QLD SA QLD SA NSW	76.35 74.64 71.17 306.19 130.15 102.40 92.07 88.36 86.62 85.94 82.65 82.03 80.84 113.05 92.92 90.68 90.06 89.77 81.48 77.05 74.88	ADCOCK, Jacqueline FERGUSON, Andrew FRANKLIN, Deirdre Best Performing: Local Mandilland MILLAR, John ARORA, Santosh LEE, Claire HOBDELL, Betty LINES, Susan SENDER, Sylvia WINDOWS, Alex DALY, John CHAO, Tom EVANS, Val Best Performing: BRIFMAN, Mary-Anne BARNES, Edward MORGAN-KING, Pam MILLER, Don McLOUGHNEY, Ann KERI, Joseph WISMER, Stuart HU, Alan BENNETT, Fred GULLEY, Geoffrey	NSW NSW ACT NSW asters QLD NSW VIC QLD VIC QLD NSW ACT VIC NSW Club M NSW NSW SA NSW SA QLD QLD VIC QLD VIC QLD QLD QLD VIC QLD VIC NSW QLD VIC NSW QLD	44.91 43.00 40.11 50.31 45.62 39.55 32.55 32.54 31.43 31.06 30.85 29.46 29.16 fasters 110.70 91.08 56.32 56.28 45.54 42.98 40.54 36.11

Cont. end of next page.

McCutcheon Trophy Standings - As At 22 February 2002

Best Performing: Of all M	Masters		DEATON, Marc	SA	30.92	PETTIGREW, Ann	ACT	9.84
KLINGER, Ron	NSW	118.31	WILLIAMS, Justin	SA	28.83	HAESE, Cecily	SA	9.72
CUMMINGS, Valerie	NSW	80.82	DITCHFIELD, Peter	VIC	26.64	GRUIA, Rodica	NSW	9.28
NAGY, Zolly	SA	76.94	GARRETT, Martin	NSW	24.92	McRAE, Jack	NSW	7.68
BEAUCHAMP, David	NSW	67.74	EMERSON, Susan	SA	21.56	McRAE, Aileen	NSW	7.68
DEL'MONTE, Ishmael	NSW	61.61	RICHMAN, Sandra	TAS	21.53	HERMAN, Judy	VIC	6.44
NEWMAN, Peter	NSW	61.19	CLARKE, Garry	NSW	21.33	Best Performing: **Local		
CHADWICK, Edward	NSW	61.19	Best Performing: **Natio			CROFT, Vivienne	QLD	16.58
LUSK, Sue	SA	60.36	NEILSEN, Ted	NSW	19.20	HOOD, Peter	VIC	14.46
STERN, David	NSW	60.26	HAWKES, Maoliosa	NSW	18.72	KRUSS, Cecile	VIC	13.76
GRYNBERG, Robert	NSW	60.26	LAWSON, Jill	SA	17.91	CARIOLA, Vince	NSW	11.79
Best Performing: Silver (WYDELL, Richard	NSW NSW	15.60	YEZERSKI, Alex DAWSON, Helena	NSW NSW	11.03 10.72
KLINGER, Ron CUMMINGS, Valerie	NSW NSW	118.31 80.82	McGREGOR, Alison AUER, Yvonne	QLD	14.69 14.32	ALLEN, Priscilla	NSW NSW	8.30
NAGY, Zolly	SA	76.94	HEAIRFIELD, Ian	SA	14.18	COLLIS, David	WA	7.68
BEAUCHAMP, David	NSW	67.74	COLEMAN, John	WA	13.92	SPAIN, Roger	NSW	7.35
DEL'MONTE, Ishmael	NSW	61.61	POLACK, Jackie	NSW	11.79	TALBOT, Alison	VIC	7.34
CHADWICK, Edward	NSW	61.19	STOREY-WILSON, Doroth		11.56	Best Performing: *Local N		7.51
LUSK, Sue	SA	60.36	Best Performing: *Nation			ZHU, Yong Jian	NSW	21.30
BOURKE, Margaret	ACT	58.44	NEUMANN, Dagmar	NSW	40.34	LOCKWOOD, Alex	SA	16.64
HAUGHIE, Bill	QLD	57.12	BETTMAN, Harold	NSW	40.19	MUNRO, Diane	WA	13.60
BORIN, Jim	VIC	57.12	WILTSHIRE, David	SA	36.36	PAULL, Elma	VIC	12.32
Best Performing: Grand	Masters		SMITH, Wayne	NSW	33.49	RAJAN, Ranga	NSW	11.79
NEWMAN, Peter	NSW	61.19	FEILER, Gabby	NSW	31.92	MOSS, Lynne	ACT	11.78
STERN, David	NSW	60.26	BUGEIA, Noel	ACT	25.58	SCHMALKUCHE, Penny	QLD	9.64
GRYNBERG, Robert	NSW	60.26	JOHNSON, Michael	NSW	23.29	JOWETT, Tony	ACT	7.84
OTVOSI, Ervin	NSW	56.84	COHEN, David	NSW	22.40	FALLET, Tony	NSW	7.47
BOREWICZ, Marek	NSW	56.39	FLEISCHER, George	NSW	21.72	COOPER, Gerald	NSW	5.40
CLARK, Alida	WA	55.33	HAVLICEK, Peter	VIC	21.33	Best Performing: Local M	asters	
BILSKI, George	NSW	52.36	Best Performing: National			HOWARD, Justin	VIC	17.49
BUCHEN, Peter	NSW	51.74	PORTER, Matthew	SA	35.44	GELB, Judith	NSW	11.29
GOLD, Leigh	VIC	50.98	TURNER, Dawn	QLD	34.45	PEREIRA, Emile	VIC	7.81
PEAKE, Andrew	NSW	49.90	KROCHMALIK, Daniel	NSW	31.00	THOMAS, Johanna	ACT	6.40
Best Performing: Gold L			WARE, Griff	ACT	30.03	EAST, Margaret	NSW	5.82
CROFT, Nicolas	SA	53.95	MARKER, Tony	ACT	29.79	Best Performing: Club Ma		
CROFT, Denis	QLD	41.55	EVANS, Robert	NSW	27.66	McLEOD, Judy	NSW	13.57
MALACZYNSKI, Wally	NSW	40.74	STEPHENS, Ruth	NSW	24.59	EMMETT, Pamela	NSW	12.94
ASKEW, Marjorie	NSW	40.35	THORN, Margaret	NSW	22.74	JENNER-O'SHEA, William		11.22
COURTNEY, Jill	ACT	39.20	BONNICK, Audrey	QLD	19.76	SCHULTZ-BYARD. Hilary		10.99
NOBLE, Barry	ACT	33.90	MUNRO, Duncan	NSW	18.31	KUNZE, Robert	NSW	7.49
THOMPSON, Adrian	NSW	27.27 25.87	Best Performing: *State M	NSW	51.76	HUNT, Dita	ACT ACT	6.40 6.40
DE LUCA Chas STORR, Ken	SA NSW	25.75	GRUIA, Callin BARNES, Edward	NSW	26.39	SHONK, Elizabeth Best Performing: Graduat		
SMEE, David	NSW	25.56	WILSMORE, Peter	NSW	25.25	RITTER, Catherine	NSW	8.15
Best Performing: Silver I			BRIFMAN, Mary-Anne	NSW	24.78	MURER, Peter	ACT	6.40
BAKER, Colin	NSW	57.01	GREENWOOD, Allan	TAS	24.71	Best Performing: Nil Mas		0.40
WILKINSON, Michael	NSW	53.49	GEROMBOUX, Daniel	ACT	21.52	LANGLEY, Amanda	NSW	8.48
HAY, Jillian	ACT	52.08	MARSHALL, Andrew	ACT	21.36	Li ii (GLL 1, i iiimina	11011	0.10
ABRAHAM, Mark	ACT	44.20	WILSON, Freya	SA	18.37	2001 Ft. 1.G. 1		
CORMACK, Jan	NSW	41.34	ISER, Mr. R.	VIC	15.97	2001 Final Standin		
LINDSAY, Jack	NSW	38.82	DENNIS, Jonathan	NSW	15.81	Best Performing: Graduat THOMAS, Jim	e Masters NSW	34.02
MULLEY, Chris	WA	33.63	Best Performing: State M	asters				
WYER, Paul	NSW	32.86	DJUROVIC, Nevena	NSW	25.82	DAHLMEIER, Jim LOPATA, Bessie	ACT NSW	33.04 30.32
SKINNER, Tony	NSW	31.79	WAIGHT, Peter	ACT	25.17	ASPINALL, Una	SA	26.90
MORTIMER, David	SA	31.42	HUTCHINS, Geoff	ACT	25.17	HAUER, Heidi	NSW	25.76
Best Performing: Bronze	Life Mas	ters	CLIFTON, John	NSW	25.16	SAMUELS, Tamara	NSW NSW	23.70
LEACH, Jane	VIC	34.96	MOIR, Shelley	NSW	19.47	BARNES, Fred	WA	21.86
DRURY, Dina	VIC	27.98	STEGGLES, Alan	NSW	18.56	BENDIT, Bill	NSW	21.75
HART, Geoffrey	NSW	24.92	CHOSID, Ben	NSW	18.00	BORZI, Dawn	QLD	19.39
HANS, Sartaj	NSW	24.33	HARKNESS, Naomi	NSW	15.14	BALLARD, Fiona	NSW	19.30
FOSTER, Julian	NSW	23.32	STRAW, June	NSW	14.83	Best Performing: Nil Mas		17.50
GALLASCH, Phil	SA	21.54	SAUNDERS, Heather	VIC	14.44	JANZEKOVIC, Darko	QLD	80.04
DAWES, Velma	QLD	21.17	Best Performing: *Region			LI, Jin	NSW	51.96
COVERLEY, Anne	NSW	20.50	FORREST, Don	NSW	13.40	EDWARDS, John	SA	46.11
LEPPARD, Wayne	VIC	20.29	SULLAM, Aldo	NSW	5.13	PYNT, Jonathan	WA	35.18
McQUEEN-THOMSON,		20.29	Best Performing: Regiona			EDWARDS, Margaret	SA	30.96
Best Performing: Life M		26.00	CHESSER, Margaret	QLD	15.73	DICKISON, Ian	QLD	29.55
LLOYD, Tania	NSW	36.80	HEKELAAR, Elisabeth	QLD	12.20	FOSSES, Sharon	QLD	26.28
GOSS, Beverley	QLD NSW	36.28	BAILEY, Else	VIC	11.68	HARE, John	VIC	26.12
RENTON, Heather	NSW	33.18	BAILEY, Gordon	VIC	11.68	KNOWLES, Malcolm	SA	25.79





PAUL LAVINGS

POSTFREE BRIDGE BOOKS

PO Box 807, Double Bay NSW 1360 Tel. (02) 9388-8861

Fax (02) 9363-1610

Email: plavings@accsoft.com.au

Visit out our website: www.postfree.cc

NEW


TITLES



The Bridge Encyclopedia
Edited by Alan Truscott
Reprinted after 10 years
Save \$\$\$ on postfree
\$119.50



Play Bridge
A workbook
for the absolute
beginner
by Joan Butts
\$18.95



The Trick Ratio Principle An Extension to the Law of Total Tricks by Willie Jago \$24.95



Probabilities &
Alternatives in
Bridge
by Vivaldi & Barracho
\$32



Marty Sez by Marty Bergen Tips and Secrets \$29.95 hardback



Treat yourself to a sub to **Australian Bridge** \$66 for 11 issues

Bridge Teachers -

Postfree Bridge Books is reprinting the classic *Introduction to Declarers' Play* by Eddie Kantar.
Now available at \$18.50,

at a generous discount for quantity purchases.

The world's largest website of quality **second hand** bridge books with over 1000 books on offer at www.postfree.cc

GREAT DEALS ON PLAYING CARDS

For Bridge Clubs – Best value EBA 100% plastic, matt finish. My recommendation at the best value card by far for bridge club use. Quantity discounts. Sample cards mailed on request. Also Piatnik, Kem.

We stock the full range of **Paul Marston's** beginner and intermediate books and cheat sheets. Discounts for clubs and teachers.

15% discount to bridge club libraries.

All mail order is postfree! Save up to \$6.50 postage on a single item with Postfree